MCCONNELL BRUE FLYNN macroeconomics

ID OCTO



Macroeconomics Principles, problems, and policies

THE MCGRAW-HILL SERIES: ECONOMICS

ESSENTIALS OF ECONOMICS

Brue, McConnell, and Flynn Essentials of Economics Third Edition

Mandel M: Economics, The Basics Third Edition

Schiller and Gebhardt Essentials of Economics Tenth Edition

PRINCIPLES OF ECONOMICS

Asarta and Butters Connect Master: Economics First Edition

Colander Economics, Microeconomics, and Macroeconomics Tenth Edition

Frank, Bernanke, Antonovics, and Heffetz Principles of Economics, Principles of Microeconomics, Principles of Macroeconomics Sixth Edition

Frank, Bernanke, Antonovics, and Heffetz Streamlined Editions: Principles of Economics, Principles of Microeconomics, Principles of Macroeconomics Third Edition

Karlan and Morduch Economics, Microeconomics, and Macroeconomics Second Edition

McConnell, Brue, and Flynn Economics, Microeconomics, and Macroeconomics Twenty-First Edition

Samuelson and Nordhaus Economics, Microeconomics, and Macroeconomics Nineteenth Edition

Schiller and Gebhardt The Economy Today, The Micro Economy Today, and The Macro Economy Today Fourteenth Edition

Slavin Economics, Microeconomics, and Macroeconomics Eleventh Edition

ECONOMICS OF SOCIAL ISSUES

Guell Issues in Economics Today Seventh Edition

Register and Grimes Economics of Social Issues Twenty-First Edition

ECONOMETRICS

Gujarati and Porter Basic Econometrics Fifth Edition

Hilmer and Hilmer **Practical Econometrics** *First Edition*

MANAGERIAL ECONOMICS

Baye and Prince Managerial Economics and Business Strategy Ninth Edition

Brickley, Smith, and Zimmerman Managerial Economics and Organizational Architecture Sixth Edition

Thomas and Maurice Managerial Economics Twelfth Edition

INTERMEDIATE ECONOMICS

Bernheim and Whinston Microeconomics Second Edition

Dornbusch, Fischer, and Startz Macroeconomics Twelfth Edition

Frank Microeconomics and Behavior Ninth Edition

ADVANCED ECONOMICS

Romer Advanced Macroeconomics Fourth Edition

MONEY AND BANKING

Cecchetti and Schoenholtz Money, Banking, and Financial Markets *Fifth Edition*

URBAN ECONOMICS

O'Sullivan **Urban Economics** *Eighth Edition*

LABOR ECONOMICS

Borjas Labor Economics Seventh Edition

McConnell, Brue, and Macpherson Contemporary Labor Economics Eleventh Edition

PUBLIC FINANCE

Rosen and Gayer **Public Finance** *Tenth Edition*

ENVIRONMENTAL ECONOMICS

Field and Field Environmental Economics: An Introduction Seventh Edition

INTERNATIONAL ECONOMICS

Appleyard and Field International Economics Ninth Edition

Pugel International Economics Sixteenth Edition

THE FOUR VERSIONS OF MCCONNELL, BRUE, FLYNN

Chapter*	Economics	Microeconomics	Macroeconomics	Essentials of Economics
1. Limits, Alternatives, and Choices	х	x	х	х
2. The Market System and the Circular Flow	x	х	х	х
3. Demand, Supply, and Market Equilibrium	х	х	х	х
4. Market Failures: Public Goods and Externalities	х	х	х	x
5. Government's Role and Government Failure	x	х	х	x
6. Elasticity	x	х		x
7. Utility Maximization	х	х		
8. Behavioral Economics	x	х		
9. Businesses and the Costs of Production	x	х		х
10. Pure Competition in the Short Run	х	х		x
11. Pure Competition in the Long Run	х	х		x
12. Pure Monopoly	x	х		х
13. Monopolistic Competition	х	х		x
14. Oligopoly and Strategic Behavior	х	х		x
15. Technology, R&D, and Efficiency	х	х		
16. The Demand for Resources	х	х		
17. Wage Determination	x	х		x
18. Rent, Interest, and Profit	x	x		
19. Natural Resource and Energy Economics	х	х		
20. Public Finance: Expenditures and Taxes	х	х		
21. Antitrust Policy and Regulation	х	x		
22. Agriculture: Economics and Policy	х	x		
23. Income Inequality, Poverty, and Discrimination	х	x		x
24. Health Care	х	x		
25. Immigration	х	х		
26. An Introduction to Macroeconomics	х		x	
27. Measuring Domestic Output and National Income	х		x	x
28. Economic Growth	х		х	x
29. Business Cycles, Unemployment, and Inflation	x		x	×
30. Basic Macroeconomic Relationships	х		x	
31. The Aggregate Expenditures Model	х		x	
32. Aggregate Demand and Aggregate Supply	х		x	x
33. Fiscal Policy, Deficits, and Debt	x		x	×
34. Money, Banking, and Financial Institutions	х		×	х
35. Money Creation	х		х	
36. Interest Rates and Monetary Policy	х		×	х
37. Financial Economics	х		×	
38. Extending the Analysis of Aggregate Supply	х		×	
39. Current Issues in Macro Theory and Policy	х		×	
40. International Trade	х	х	х	x
41. The Balance of Payments, Exchange Rates, and Trade Deficits	х	х	х	x
42. The Economics of Developing Countries	х	х	х	

*Chapter numbers refer to *Economics: Principles, Problems, and Policies.*

A red "X" indicates chapters that combine or consolidate content from two or more *Economics* chapters.

Macroeconomics principles, problems, and policies

Campbell R. McConnell University of Nebraska

Stanley L. Brue Pacific Lutheran University

Sean M. Flynn Scripps College





MACROECONOMICS: PRINCIPLES, PROBLEMS, AND POLICIES, TWENTY-FIRST EDITION

Published by McGraw-Hill Education, 2 Penn Plaza, New York, NY 10121. Copyright © 2018 by McGraw-Hill Education. All rights reserved. Printed in the United States of America. Previous editions © 2015, 2012, and 2009. No part of this publication may be reproduced or distributed in any form or by any means, or stored in a database or retrieval system, without the prior written consent of McGraw-Hill Education, including, but not limited to, in any network or other electronic storage or transmission, or broadcast for distance learning.

Some ancillaries, including electronic and print components, may not be available to customers outside the United States.

This book is printed on acid-free paper.

1 2 3 4 5 6 7 8 9 LWI 21 20 19 18 17

 ISBN
 978-1-259-91567-3 (student edition)

 MHID
 1-259-91567-0 (student edition)

 ISBN
 978-1-259-91575-8 (instructor's edition)

 MHID
 1-259-91575-1 (instructor's edition)

Chief Product Officer, SVP Products & Markets: G. Scott Virkler Vice President, General Manager, Products & Markets: Marty Lange Vice President, Content Design & Delivery: Betsy Whalen Managing Director: Susan Gouijnstook Senior Brand Manager: Katie Hoenicke Director, Product Development: Rose Koos Product Developer: Adam Huenecke Senior Director, Digital Content Development: Douglas Ruby Marketing Manager: Virgil Lloyd Director, Content Design & Delivery: Linda Avenarius Program Manager: Mark Christianson Content Project Managers: Harvey Yep (Core); Bruce Gin (Assessment) Buyer: Laura Fuller Design: Tara McDermott Cover Image: © Getty Images/Kativ Content Licensing Specialists: Shawntel Schmitt (Image); Beth Thole (Text) Typeface: Stix Mathjax MAIN 10/12 Compositor: Aptara®, Inc. Printer: LSC Communications

All credits appearing on page or at the end of the book are considered to be an extension of the copyright page.

Library of Congress Cataloging-in-Publication Data

Names: McConnell, Campbell R., author. | Brue, Stanley L., 1945- author. | Flynn, Sean Masaki, author.
Title: Macroeconomics : principles, problems, and policies / Campbell R. McConnell, University of Nebraska, Stanley L. Brue, Pacific Lutheran University, Sean M. Flynn, Scripps College.
Description: Twenty First Edition. | Dubuque : McGraw-Hill Education, [2018] | Revised edition of Macroeconomics, 2015.
Identifiers: LCCN 2016044903| ISBN 9781259915673 (student edition : alk. paper) | ISBN 1259915670 (student edition : alk. paper)
Subjects: LCSH: Macroeconomics.
Classification: LCC HB172.5 .M3743 2018 | DDC 339—dc23 LC record available at https://lccn.loc.gov/2016044903

The Internet addresses listed in the text were accurate at the time of publication. The inclusion of a website does not indicate an endorsement by the authors or McGraw-Hill Education, and McGraw-Hill Education does not guarantee the accuracy of the information presented at these sites.

mheducation.com/highered

To Mem and to Terri and Craig, and to past instructors

ABOUT THE AUTHORS



CAMPBELL R. MCCONNELL earned his Ph.D. from the University of Iowa after receiving degrees from Cornell College and the University of Illinois. He taught at the University of Nebraska–Lincoln from 1953 until his retirement in 1990. He is also coauthor of *Contemporary Labor Economics*, eleventh edition, and *Essentials of Economics*, third edition, and has edited readers for the principles and labor economics courses. He is a recipient of both the University of Nebraska Distinguished Teaching Award and the James A. Lake Academic Freedom Award and is past president of the Midwest Economics Association. Professor McConnell was awarded an honorary Doctor of Laws degree from Cornell College in 1973 and received its Distinguished Achievement Award in 1994. His primary areas of interest are labor economics and economic education. He has an extensive collection of jazz recordings and enjoys reading jazz history.



STANLEY L. BRUE did his undergraduate work at Augustana College (South Dakota) and received its Distinguished Achievement Award in 1991. He received his Ph.D. from the University of Nebraska–Lincoln. He is retired from a long career at Pacific Lutheran University, where he was honored as a recipient of the Burlington Northern Faculty Achievement Award. Professor Brue has also received the national Leavey Award for excellence in economic education. He has served as national president and chair of the Board of Trustees of Omicron Delta Epsilon International Economics Honorary. He is coauthor of *Economic Scenes*, fifth edition (Prentice-Hall); *Contemporary Labor Economics*, eleventh edition; *Essentials of Economics*, third edition; and *The Evolution of Economic Thought*, eighth edition (Cengage Learning). For relaxation, he enjoys international travel, attending sporting events, and going on fishing trips.




SEAN M. FLYNN did his undergraduate work at the University of Southern California before completing his Ph.D. at U.C. Berkeley, where he served as the Head Graduate Student Instructor for the Department of Economics after receiving the Outstanding Graduate Student Instructor Award. He teaches at Scripps College (of the Claremont Colleges) and is the author of *Economics for Dummies*, second edition (Wiley), and coauthor of *Essentials of Economics*, third edition. His research interests include finance, behavioral economics, and health economics. An accomplished martial artist, he has represented the United States in international aikido tournaments and is the author of *Understanding Shodokan Aikido* (Shodokan Press). Other hobbies include running, traveling, and enjoying ethnic food.

KEY GRAPHS

1.2	The Production Possibilities Curve	11
2.2	The Circular Flow Diagram	38
3.6	Equilibrium Price and Quantity	57
10.2	Consumption and Saving Schedules	203
10.5	The Investment Demand Curve	210
11.2	Equilibrium GDP in a Private Closed Economy	225
11.7	Recessionary and Inflationary Expenditure Gaps	235
12.7	The Equilibrium Price Level and Equilibrium Real GDP	254
16.1	The Demand for Money, the Supply of Money, and the Equilibrium Interest Rate	325
16.4	Monetary Policy and Equilibrium GDP	340
16.5	The AD-AS Theory of the Price Level, Real Output, and Stabilization Policy	346
20.2	Trading Possibilities Lines and the Gains from Trade	417
21.1	The Market for Foreign Currency (Pounds)	441

PREFACE



Welcome to the 21st edition of *Economics*, the best-selling economics textbook in the world. An estimated 15 million students have used *Economics* or its companion editions, *Macroeconomics* and *Microeconomics*. *Economics* has been adapted into Australian and Canadian editions and translated into Italian, Russian, Chinese, French, Spanish, Portuguese, and other languages. We are pleased that *Economics* continues to meet the market test: nearly one out of five U.S. students in principles courses used the 20th edition.

Fundamental Objectives

We have three main goals for *Economics*:

- Help the beginning student master the principles essential for understanding the economizing problem, specific economic issues, and policy alternatives.
- Help the student understand and apply the economic perspective and reason accurately and objectively about economic matters.
- Promote a lasting student interest in economics and the economy.

What's New and Improved?

One of the benefits of writing a successful text is the opportunity to revise—to delete the outdated and install the new, to rewrite misleading or ambiguous statements, to introduce more relevant illustrations, to improve the organizational structure, and to enhance the learning aids.

We trust that you will agree that we have used this opportunity wisely and fully. Some of the more significant changes include the following.

Separate Presentations of Monopolistic Competition and Oligopoly

In response to instructor feedback, we have split the material on monopolistic competition and oligopoly that had together comprised a single chapter in previous editions into two separate chapters. The separated chapters have been made modular so that skipping either or covering both will be equally viable options for instructors. This should be particularly helpful to instructors who want to spend more time on oligopoly.

Onboarding of Web Chapters and COI Material

Economics is everywhere, so the 21st edition continues our commitment to providing instructors with accessible and intuitive coverage of a wide variety of economic subject areas. To that end, we are happy to report that we have been able to pull material that appeared only online in previous editions into the printed book. That includes what were previously two full-length Web Chapters as well as a large fraction of the material that had been posted online as Content Options for Instructors (COIs).

"The Economics of Developing Countries," is now Chapter 22. The online material that was not brought into the book was COI1, "The United States in the Global Economy." That content largely duplicated material that appeared in other chapters and was not much used, so it will no longer be supported either online or in print.

Modernized Presentation of Fixed Exchange Rates and Currency Interventions

For this new edition, we have reorganized and rewritten large parts of Chapter 21 (The Balance of Payments, Exchange Rates, and Trade Deficits). The key revision has to do with our presentation of fixed exchange rates. We now show with greater clarity that under a fixed exchange rate regime, changes in the balance of payments generate automatic changes in both foreign exchange reserves and the domestic money supply that then have to be dealt with by a nation's central bank. Our new presentation uses China as an example of these forces and how they often lead to "sterilization" actions on the part of the central banks that are engaged in currency pegs. Our new presentation also clarifies the relationship between trade deficits and foreign exchange reserves under a currency peg.

We have also inserted additional examples into our presentation of flexible exchange rates and have introduced a new Last Word on optimal currency areas to give students insight into some of the European Monetary Union's current problems and how they relate to the fact that a monetary union is equivalent to simultaneous multilateral currency pegs. For instructors who wish to give a larger historical perspective, we have created a brief appendix that covers the gold standard era as well as the Bretton Woods period. This material was previously available in Content Options for Instructors 1 (COI2).

New "Consider This" and "Last Word" Pieces

Our "Consider This" boxes are used to provide analogies, examples, or stories that help drive home central economic ideas in a student-oriented, real-world manner. For instance, a "Consider This" box titled "McHits and McMisses" illustrates consumer sovereignty through a listing of successful and unsuccessful products. How businesses exploit price

CONSIDER THIS



A Bright Idea In sunny areas, a solar panel can make up for the cost of its installation in just a few years by greatly reducing or ever eliminating a household's electricity bill. After those years of payback are finished, there will be

almost nothing but benefits because the solar panel will continue to provide free electricity at only modest maintenance costs. Consequently, nearly every household in sunny areas could rationally profit from installing solar panels.

Unfortunately, myopia discourages most people from wanting to reap the net benefits. Because people are myopic, they focus too strongly on the upfront costs of installing solar panels while at the same time discounting the longrun benefits from being able to generate their own electric-ity. The result is major inefficiency as most homeowners end up foregoing solar panels

A company called Solar City has figured out a way to work with rather than against people's myopia. It does so by offering leasing and financing options that eliminate the need for consumers to pay for the upfront costs of installing a solar system. Instead, Solar City pays for the upfront costs and then makes its money by splitting the resulting savings on monthly electricity bills with consumers.


This arrangement actually benefits from myopia because consumers get to focus on instant savings rather than initial costs. The same strategy can also be used to promote other investments that would normally be discouraged by myopia, such as installing energy-efficient furnaces, air conditioners, and appliances

discrimination is driven home in a "Consider This" box that explains why ballparks charge different admission prices for adults and children but only one set of prices at their concession stands. These brief vignettes, each accompanied by a photo, illustrate key points in a lively, colorful, and easy-to-remember way. We have added 7 new "Consider This" boxes in this edition.

Our "Last Word" pieces are lengthier

LAST WORD

Antitrust Online



applications or case studies that are placed near the end of each chapter. For example, the "Last Word" section for Chapter 1 (Limits, Alternatives, and Choices) examines pitfalls to sound economic reasoning, while the "Last Word" section for Chapter 4 (Market Failures: Public Goods and Externalities) examines cap-and-trade versus carbon taxes as policy responses to excessive carbon dioxide emissions. There are 6 new "Last Word" sections in this edition.

If you are unfamiliar with *Economics*, we encourage you to thumb through the chapters to take a quick look at these highly visible features.

New Discussions of Unconventional Monetary Policy and Interest-Rate Normalization

Our macroeconomics chapters on monetary policy have been rewritten in many places to reflect the historically unprecedented monetary policy regimes that have been instituted by central banks since the Financial Crisis. Thus, for instance, we have included material that will allow students to comprehend the negative interest rates that are now common in Europe. Also necessary was a revised treatment of the federal funds rate to reflect the fact that monetary policy has been implemented in recent years in the United States by means of open-market interventions aimed at quantitative easing rather than open-market interventions aimed at lowering the federal funds rate, which has been stuck near the zero lower bound since the Great Recession.

We have also been sure to include intuitive coverage of the monetary policy tools that the Federal Reserve says it will be using in coming years to "normalize" monetary policy and raise short-term interest rates in the context of massive excess bank reserves. To that end, we have truncated our coverage of the federal funds market because the Fed has stated that it

xii Preface

intends to normalize via the repo market and the interest rate that it pays banks on excess reserves (IOER). We cover those mechanisms in detail and explain how the Fed intends to use them in coming years.

Tested Content for Peer Instruction

Economics has been at the forefront of pedagogical innovation since our first edition, when we debuted the first separate student study guide and the first explanations next to each figure so that students could understand what was going on without having to hunt around in the main text for an explanation. Successive editions have brought additional firsts, from being the first with prepared overhead slides to being the first with SmartBook and adaptive-learning technology.

While technology has made learning with *Economics* more efficient for the individual student, we wanted to offer new methods to enhance the effectiveness of the classroom experience as well. We are consequently proud that we are now going to be the first textbook to offer Peer Instruction materials that are highly effective, comprehensive, and classroom-tested.

Peer Instruction was pioneered by Eric Mazur of Harvard University's Physics Department. It is a student-focused, interactive teaching method that has been shown to massively increase the depth of student understanding across a wide variety of disciplines. It works by having students, in groups, ponder and discuss questions about challenging scenarios before their instructor steps in to clear up any lingering misconceptions. Along the way, students first answer each question individually before voting as a team after a discussion. Those two answers—individual, then group—provided the evidence for the effectiveness of Peer Instruction.

As explained by Harvard psychologist Stephen Pinker, the group discussions lead to a deeper and more intuitive understanding of concepts and theories than can usually be achieved with lecture-based instruction. That is the case because beginners are often better than experts at explaining challenging ideas to other beginners. The problem with experts—that is, instructors like you and me—is that the process of becoming an expert rewires the brain so that the expert can no longer think like a beginner. Our own expertise makes it difficult to see where students are getting confused and it is consequently very useful to unleash the power of Peer Instruction to help beginners tackle new material.

The effectiveness of Peer Instruction depends, however, on the quality of the questions and scenarios that students are asked to ponder. Developing good questions and effective scenarios is highly time intensive and often a matter of experimentation; you just don't know how well a question or scenario will work until you try it. It is not a surprise, then, that today's busy instructors often shy away from Peer Instruction because of the high start-up costs and the time required to develop truly effective questions and scenarios. Fortunately for you, we did all the work. Author Sean Flynn and Todd Fitch of the University of San Francisco have field-tested hundreds of questions and scenarios for effectiveness. So with this 21st edition of McConnell, we are ready to offer a fully supported set of Peer Instruction material tied directly to each of the learning objectives in *Economics*. The questions and scenarios, as well as resources to help organize a Peer Instruction classroom can be found in Connect.

If you have ever been in a situation in which more experienced students helped to teach newer students, you have seen the power of Peer Instruction. Our new materials bring us back to that paradigm. So while we are first once again with Peer Instruction in economics, credit belongs to the pioneering work of dedicated teachers like Eric Mazur and Stephen Pinker for making this method available across disciplines.

Full Support for Flipped Classroom Teaching Strategies

We have also designed our new Peer Instruction materials to facilitate flipped-classroom teaching strategies, wherein students learn basic material at home, before lecture, before being challenged in class to reach higher levels of understanding. In K–12 math programs, for example, students study short videos on new content at home before coming to class to work problems. That sequence of learning activities assures that an instructor is present at the stage where students encounter the most difficulties, namely, when they attempt to apply the material. By contrast, the traditional (non-flipped) method for teaching elementary math presents new content in class before sending students home to work problems by themselves. That sequence leaves students without expert help when they are most vulnerable to misunderstandings and errors.

We have designed our new Peer Instruction materials to facilitate the flipped-classroom method by leveraging the adaptive learning materials that are already available in our Connect online learning platform. In particular, students can be assigned new material before lecture via SmartBook, which is an adaptive-learning technology that tutors students through the basic concepts and skills presented in each section of the book. We also recommend that students work before class on end-of-chapter problems and LearnSmart (which also come with adaptive feedback thanks to Connect).

Those pre-class activities will allow students to master the lower levels of Bloom's Taxonomy of learning objectives things like remembering and understanding—*before* they come to class. They will then be ready to attack the higher levels of Bloom's Taxonomy—things like applying, analyzing, and evaluating. That's where our new Peer Instruction material comes in. Students who have each already worked their way through the lower levels of Bloom's Taxonomy come together in class under the instruction of an expert—their teacher—to work in unison on the higher levels of understanding that are the ultimate goal of economics instruction.

We are consequently happy to be offering students and instructors yet another first, namely, the first high-quality, proven, flipped-classroom package available for principles of economics classes. Not every instructor will choose to use this material, but we are confident that those who do will wish that it had arrived much sooner. For those instructors who are new to either Peer Instruction or the flipped-classroom method, we will be offering extensive complimentary training and support via online seminars and message boards. If you are eager to try these new methods, we will be happy to help you get going and keep going.

Current Discussions and Examples

The 21st edition of *Economics* refers to and discusses many current topics. Examples include surpluses and shortages of tickets at the Olympics; the myriad impacts of ethanol subsidies; creative destruction; applications of behavioral economics; applications of game theory; the most rapidly expanding and disappearing U.S. jobs; oil and gasoline prices; cap-andtrade systems and carbon taxes; occupational licensing; state lotteries; consumption versus income inequality; the impact of electronic medical records on health care costs; the surprising fall in illegal immigration after the 2007-2009 recession; conditional and unconditional cash transfers; the difficulty of targeting fiscal stimulus; the rapid rise in college tuition; the slow recovery from the Great Recession; ballooning federal budget deficits and public debt; the long-run funding shortfalls in Social Security and Medicare; the effect of rising dependency ratios on economic growth; innovative Federal Reserve policies, including quantitative easing, the zero interest rate policy, and explicit inflation targets; the massive excess reserves in the banking system; the jump in the size of the Fed's balance sheet; the effect of the zero interest rate policy on savers; regulation of "too big to fail" banks; trade adjustment assistance; the European Union and the eurozone; changes in exchange rates; and many other current topics.

Chapter-by-Chapter Changes

Each chapter of *Macroeconomics*, 21st edition, contains updated data reflecting the current economy, revised Learning Objectives, and reorganized and expanded end-of-chapter content. Every chapter also contains one or more Quick Review boxes to help students review and solidify content as they are reading along.

Chapter-specific updates include:

Chapter 1: Limits, Alternatives, and Choices features two refreshed Consider This pieces as well as revised new examples and working improvements to clarify the main concepts.

Chapter 2: The Market System and the Circular Flow contains updated examples and a brief new introduction to the concept of residual claimant.

Chapter 3: Demand, Supply, and Market Equilibrium includes a new Last Word on how student lending raises college tuition as well as data updates and updated examples.

Chapter 4: Market Failures: Public Goods and Externalities features updated examples and a new Key Word on Pigovian taxes.

Chapter 5: Government's Role and Government Failure has a new Consider This on government agencies violating government laws, several new examples, and wording revisions for increased clarity.

Chapter 6: An Introduction to Macroeconomics incorporates data updates, wording improvements, and several new examples.

Chapter 7: Measuring Domestic Output and National Income features extensive data updates and a short new section discussing the importance of paying attention to intermediate economic activity as measured by gross output.

Chapter 8: Economic Growth contains data updates, new examples, and a new discussion of the slowdown in productivity growth that has occurred since the Great Recession.

Chapter 9: Business Cycles, Unemployment, and Inflation features both a new Consider This on deflationary spirals as well as an extended discussion of negative interest rates.

Chapter 10: Basic Macroeconomic Relationships features data updates and a new Last Word that humorously illustrates the multiplier concept in the same parody style that was used in the Last Word piece that this all-new story replaces.

Chapter 11: The Aggregate Expenditures Model contains data updates and minor wording improvements.

Chapter 12: Aggregate Demand and Aggregate Supply incorporates updates to both data and examples.

Chapter 13: Fiscal Policy, Deficits, and Debt uses extensive data updates to reflect the current U.S. fiscal situation and place it in an international context.

Chapter 14: Money, Banking, and Financial Institutions features a new Last Word on central bank bailouts for insolvent as well as illiquid financial institutions, a policy derided by some as "extend and pretend."

Chapter 15: Money Creation incorporates a few data updates as well as a new section explaining the demise of the federal funds market after the Financial Crisis of 2007–2008.

Chapter 16: Interest Rates and Monetary Policy features new material on the unorthodox monetary policy of the last 10 years. Coverage of the federal funds market has been slashed, reflecting the fact that the massive excess reserves in the banking system mean that the Fed now uses open-market operations for quantitative easing rather than adjustments to

xiv Preface

the federal funds rate (which is constantly forced toward zero by those massive excess bank reserves). We also give an indepth explanation of the Federal Reserve's plan to normalize monetary policy by using reverse repos and the rate of interest on excess reserves (IOER) to raise short-term interest rates in the coming years. To aid comprehension of how repos and reverse repos work, we have also added a new Consider This piece.

Chapter 17: Financial Economics has extensive data updates and a new Consider This on how increased institutional stock ownership may have exacerbated the principal-agent problem and thereby engendered a greater amount of self-serving behavior on the part of corporate managers.

Chapter 18: Extending the Analysis of Aggregate Supply incorporates data updates and new material that updates our discussion of the empirical validity of the Phillips Curve by including the most recent data on inflation and unemployment.

Chapter 19: Current Issues in Macro Theory and Policy contains a new section explaining the Federal Reserve's 2-percent inflation target as well as a new Last Word describing Market Monetarism.

Chapter 20: International Trade contains new examples and data updates.

Chapter 21: The Balance of Payments, Exchange Rates, and Trade Deficits is heavily revised for this edition. There is an entirely new presentation of fixed exchange rates and how the balance of payments under a fixed exchange rate determines the direction of change of both foreign exchange reserves as well as the domestic money supply. This presentation is illustrated with a new Consider This on China's currency peg as well as a new Last Word on whether common currencies (which are implicit pegs) are a good idea. This chapter also has a new appendix that includes the material on previous (pre-Bretton Woods) exchange rate systems that was previously presented in Content Options for Instructors 2 (COI2).

Chapter 22: The Economics of Developing Countries has an updated discussion on China's recently terminated one-child policy as well as a new Last Word that reviews the poverty-fighting effectiveness of microcredit, conditional cash transfers, and unconditional cash transfers.

Distinguishing Features

Comprehensive Explanations at an Appropriate Level *Economics* is comprehensive, analytical, and challenging yet fully accessible to a wide range of students. The thoroughness and accessibility enable instructors to select topics for special classroom emphasis with confidence that students can read and comprehend other independently assigned material in the book. Where needed, an extra sentence of explanation is provided. Brevity at the expense of clarity is false economy. **Fundamentals of the Market System** Many economies throughout the world are still making difficult transitions from planning to markets while a handful of other countries such as Venezuela seem to be trying to reestablish government-controlled, centrally planned economies. Our detailed description of the institutions and operation of the market system in Chapter 2 (The Market System and the Circular Flow) is therefore even more relevant than before. We pay particular attention to property rights, entrepreneurship, freedom of enterprise and choice, competition, and the role of profits because these concepts are often misunderstood by beginning students worldwide.

Extensive Treatment of International Economics We give the principles and institutions of the global economy extensive treatment. The appendix to Chapter 3 (Demand, Supply, and Market Equilibrium) has an application on exchange rates. Chapter 20 (International Trade) examines key facts of international trade, specialization and comparative advantage, arguments for protectionism, impacts of tariffs and subsidies, and various trade agreements. Chapter 21 (The Balance of Payments, Exchange Rates, and Trade Deficits) discusses the balance of payments, fixed and floating exchange rates, and U.S. trade deficits. Web Chapter 22 (The Economics of Developing Countries) takes a look at the special problems faced by developing countries and how developed countries try to help them.

Chapter 20 (International Trade) is constructed such that instructors who want to cover international trade early in the course can assign it immediately after Chapter 3. Chapter 20 requires only a good understanding of production possibilities analysis and supply and demand analysis to comprehend.

International competition, trade flows, and financial flows are integrated throughout the micro and macro sections. "Global Perspective" boxes add to the international flavor of the book.

Early and Extensive Treatment of Government The public sector is an integral component of modern capitalism. This book introduces the role of government early. Chapter 4 (Market Failures: Public Goods and Externalities) systematically discusses public goods and government policies toward externalities. Chapter 5 (Government's Role and Government Failure) details the factors that cause government failure.

Step-by-Step, Two-Path Macro As in the previous edition, our macro continues to be distinguished by a systematic step-by-step approach to developing ideas and building models. Explicit assumptions about price and wage stickiness are posited and then systematically peeled away, yielding new models and extensions, all in the broader context of growth, expectations, shocks, and degrees of price and wage stickiness over time. In crafting this step-by-step macro approach, we took care to preserve the "two-path macro" that many instructors appreciated. Instructors who want to bypass the immediate short-run model (Chapter 31: The Aggregate Expenditures Model) can proceed without loss of continuity directly to the short-run AD-AS model (Chapter 32: Aggregate Demand and Aggregate Supply), fiscal policy, money and banking, monetary policy, and the long-run AD-AS analysis.

Emphasis on Technological Change and Economic Growth This edition continues to emphasize economic growth. Chapter 1 (Limits, Alternatives, and Choices) uses the production possibilities curve to show the basic ingredients of growth. Chapter 8 (Economic Growth) explains how growth is measured and presents the facts of growth. It also discusses the causes of growth, looks at productivity growth, and addresses some controversies surrounding economic growth. Chapter 8's Last Word examines whether economic growth can survive demographic decline. Web Chapter 22 focuses on developing countries and the growth obstacles they confront.

Organizational Alternatives

Although instructors generally agree on the content of principles of economics courses, they sometimes differ on how to arrange the material. *Economics* includes 11 parts, and thus provides considerable organizational flexibility. The two-path macro enables covering the full aggregate expenditures model or advancing directly from the basic macro relationships chapter to the AD-AS model.

Finally, Chapter 20 on international trade can easily be moved up to immediately after Chapter 3 on supply and demand for instructors who want an early discussion of international trade.

Pedagogical Aids

Macroeconomics is highly student-oriented. The 21st edition is also accompanied by a variety of high-quality supplements that help students master the subject and help instructors implement customized courses.

Digital Tools

Adaptive Reading Experience SmartBook contains the same content as the print book, but actively tailors that content to the needs of the individual through adaptive probing. Instructors can assign SmartBook reading assignments for points to create incentives for students to come to class prepared.

Extensive Algorithmic and Graphing Assessment Robust, auto-gradable question banks for each chapter now include even more questions that make use of the Connect graphing tool. More questions featuring algorithmic variations have also been added. **Interactive Graphs** This new assignable resource within Connect helps students see the relevance of subject matter by providing visual displays of real data for students to manipulate. All graphs are accompanied by assignable assessment questions and feedback to guide students through the experience of learning to read and interpret graphs and data.

Videos New to this edition are videos that provide support for key economics topics. These short, engaging explanations are presented at the moment students may be struggling to help them connect the dots and grasp challenging concepts.

Math Preparedness Tutorials Our math preparedness assignments have been reworked to help students refresh on important prerequisite topics necessary to be successful in economics.

Digital Image Library Every graph and table in the text is available in the Instructor's Resource section in Connect.

Three Reorganized Test Banks The *Economics* test banks contain around 14,000 multiple-choice and true-false questions, many of which were written by the text authors. While previous editions grouped these questions into two separate test banks, this edition uses a consolidated test bank with advanced tagging features that will allow instructors to choose familiar questions from Test Banks I and II or create new assignments from the full variety of questions in each chapter. Each test bank question for *Economics* also maps to a specific learning objective. Randy Grant revised Test Bank I for the 21st edition. Felix Kwan of Maryville University updated Test Bank II. All Test Bank questions are organized by learning objective, topic, AACSB Assurance of Learning, and Bloom's Taxonomy guidelines.

Test Bank III, written by William Walstad, contains more than 600 pages of short-answer questions and problems created in the style of the book's end-of-chapter questions. Test Bank III can be used to construct student assignments or design essay and problem exams. Suggested answers to the essay and problem questions are included. In all, nearly 15,000 questions give instructors maximum testing flexibility while ensuring the fullest possible text correlation.

Computerized Test Bank Online TestGen is a complete, state-of-the-art test generator and editing application software that allows instructors to quickly and easily select test items from McGraw Hill's test bank content. The instructors can then organize, edit, and customize questions and answers to rapidly generate tests for paper or online administration. Questions can include stylized text, symbols, graphics, and equations that are inserted directly into questions using built-in mathematical templates. TestGen's random generator provides the option to display different text or calculated

xvi Preface

number values each time questions are used. With both quick-and-simple test creation and flexible and robust editing tools, TestGen is a complete test generator system for today's educators.

You can use our test bank software, TestGen, or Connect Economics to easily query for learning outcomes and objectives that directly relate to the learning objectives for your course. You can then use the reporting features to aggregate student results in a similar fashion, making the collection and presentation of assurance-of-learning data simple and easy.

AACSB Statement The McGraw-Hill Companies is a proud corporate member of the Association to Advance Collegiate Schools of Business (AACSB) International. Understanding the importance and value of AACSB accreditation, Economics has sought to recognize the curricula guidelines detailed in the AACSB standards for business accreditation by connecting end-of-chapter questions in Economics and the accompanying test banks to the general knowledge and skill guidelines found in the AACSB standards.

This AACSB Statement for Economics is provided only as a guide for the users of this text. The AACSB leaves content coverage and assessment within the purview of individual schools, their respective missions, and their respective faculty. While Economics and its teaching package make no claim of any specific AACSB qualification or evaluation, we have, within Economics labeled selected questions according to the eight general knowledge and skills areas emphasized by AACSB.

Supplements for Students and Instructors

Study Guide One of the world's leading experts on economic education, William Walstad of the University of Nebraska-Lincoln, prepared the Study Guide. Many students find either the printed or digital version indispensable. Each chapter contains an introductory statement, a checklist of behavioral objectives, an outline, a list of important terms, fill-in questions, problems and projects, objective questions, and discussion questions.

The Guide comprises a superb "portable tutor" for the principles student. Separate Study Guides are available for the macro and micro editions of the text.

Instructor's Manual Shawn Knabb of Western Washington University revised and updated the Instructor's Manual to accompany the 21st edition of the text. The revised Instructor's Manual includes:

- Chapter summaries.
- Listings of "what's new" in each chapter.
- · Teaching tips and suggestions.
- Learning objectives. •
- Chapter outlines.
- Extra questions and problems. •

 Answers to the end-of-chapter questions and problems, plus correlation guides mapping content to learning objectives.

The Instructor's Manual is available in the Instructor's Resource section, accessible through the Library tab in Connect.

PowerPoint Presentations A dedicated team of instructors updated the PowerPoint presentations for the 21st edition: Stephanie Campbell of Mineral Area College and Amy Chataginer of Mississippi Gulf Coast Community College. Each chapter is accompanied by a concise yet thorough tour of the key concepts. Instructors can use these presentations in the classroom, and students can use them on their computers.

Digital Solutions McGraw-Hill Connect[®] Economics

Econnect[®] Less Managing. More Teaching. Greater Learning. Connect Economics is an online assignment and assessment solution that offers a number of powerful tools and features that make managing assignments easier so faculty can spend more time teaching. With Connect Economics, students can engage with their coursework anytime and anywhere, making the learning process more accessible and efficient.

Learning Management System Integration



McGraw-Hill Campus is a one-stop teaching and learning experience available to use with any learning

management system. McGraw-Hill Campus provides single sign-on to faculty and students for all McGraw-Hill material and technology from within a school's website. McGraw-Hill Campus also allows instructors instant access to all supplements and teaching materials for all McGraw-Hill products.

Blackboard and Canvas users also benefit from McGraw-Hill's industry-leading integration, providing single sign-on access to all Connect assignments and automatic feeding of assignment results to the Blackboard grade book.

Tegrity Campus: Lectures 24/7

Cegrity. Tegrity Campus is a service that makes class time available 24/7 by automatically capturing every lec-

ture in a searchable format for students to review when they study and complete assignments. With a simple oneclick start-and-stop process, you capture all computer screens and corresponding audio. Students can replay any part of any class with easy-to-use browser-based viewing on a PC or Mac.

Educators know that the more students can see, hear, and experience class resources, the better they learn. In fact, studies prove it. With Tegrity Campus, students quickly recall key moments by using Tegrity Campus's unique search feature. This search function helps students efficiently find what they need, when they need it, across an entire semester of class recordings. Help turn all your students' study time into learning moments immediately supported by your lecture.

To learn more about Tegrity, you can watch a twominute Flash demo at **tegritycampus.mhhe.com.**

McGraw-Hill Customer Care Contact Information

Getting the most from new technology can be challenging. So McGraw-Hill offers a large suite of complementary support services for faculty using *Economics*. You can contact our Product Specialists 24 hours a day to set up online technology instruction. Or you can contact customer support at any time by either calling **800-331-5094** or by visiting the Customer Experience Group (CXG) Support Center at **www.mhhe** .com/support. They will put you in touch with a Technical Support Analyst familiar with *Economics* and its technology offerings. And, of course, our online knowledge bank of Frequently Asked Questions is always available at the justmentioned website for instant answers to the most common technology questions.

Acknowledgments

We give special thanks to Ryan Umbeck, Peter Staples, Peggy Dalton, and Matt McMahon for their hard work updating the questions and problems in Connect, as well as the material they created for the additional Connect Problems. Thank you Jody Lotz for her dedicated copy editing of the Connect end-of-chapter material. Laura Maghoney's expert revision of the SmartBook content and consultation on many other elements of this project were invaluable. Thanks to the many dedicated instructors who accuracy-checked the end-of-chapter content, test banks, and Instructor's Manuals: Per Norander, Ribhi Daoud, Gretchen Mester, Erwin Erhardt, and Xavier Whitacre. We offer our deepest gratitude to the amazing Laureen Cantwell for her research assistance. Finally, we thank William Walstad and Tom Barbiero (the coauthor of our Canadian edition) for their helpful ideas and insights.

We are greatly indebted to an all-star group of professionals at McGraw-Hill—in particular James Heine, Virgil Lloyd, Trina Maurer, Harvey Yep, Bruce Gin, Tara McDermott, Adam Huenecke, and Katie Hoenicke—for their publishing and marketing expertise.

The 21st edition has benefited from a number of perceptive formal reviews. The reviewers, listed at the end of the preface, were a rich source of suggestions for this revision. To each of you, and others we may have inadvertently overlooked, thank you for your considerable help in improving *Economics*.

> Sean M. Flynn Stanley L. Brue Campbell R. McConnell

REVIEWERS

Richard Agesa, Marshall University Carlos Aguilar, El Paso Community College, Valle Verde Yamin Ahmad, University of Wisconsin–Whitewater Eun Ahn, University of Hawaii, West Oahu Miki Anderson, Pikes Peak Community College Giuliana Andreopoulos, William Paterson University Thomas Andrews, West Chester University of Pennsylvania Fatma Antar, Manchester Community College Len Anyanwu, Union County College Emmanuel Asigbee, Kirkwood Community College John Atkins, Pensacola State College Moses Aviku, Essex County College Wendy Bailey, Troy University Dean Baim, Pepperdine University Herman Baine, Broward College Tyra Barrett, Pellissippi State Community College David Barrus, Brigham Young University, Idaho Jill Beccaris-Pescatore, Montgomery County Community College Kevin Beckwith, Salem State University Christian Beer, Cape Fear Community College Robert Belsterling, Pennsylvania State University, Altoona Laura Jean Bhadra, Northern Virginia Community College, Manassas Priscilla Block, Broward College Augustine Boakye, Essex County College Stephanie Campbell, Mineral Area College Bruce Carpenter, Mansfield University Tom Cate, Northern Kentucky University Semih Emre Çekin, Texas Tech University Suparna Chakraborty, University of San Francisco Claude Chang, Johnson & Wales University Amy Chataginer, Mississippi Gulf Coast Community College-Gautier Shuo Chen, State University of New York-Geneseo Jon Chesbro, Montana Tech of the University of Montana Amod Choudhary, Lehman College Constantinos Christofides, East Stroudsburg University Kathy Clark, Edison College, Fort Myers Wes Clark, Midlands Technical College Jane Clary, College of Charleston Jane Cline, Forsyth Technical Community College Patricia Daigle, Mount Wachusett Community College Anthony Daniele, St. Petersburg College-Gibbs Rosa Lee Danielson, College of DuPage Ribhi Daoud, Sinclair Community College Maria Davis, Indian River State College, Central William L. Davis, University of Tennessee-Martin Richard Dixon, Thomas Nelson Community College Tanya Downing, Cuesta College Scott Dressler, Villanova University Brad Duerson, Des Moines Area Community College Mark J. Eschenfelder, Robert Morris University Maxwell Eseonu, Virginia State University Michael Fenick, Broward College Tyrone Ferdnance, Hampton University Jeffrey Forrest, St. Louis Community College-Florissant Valley Richard Fowles, University of Utah, Salt Lake City Mark Frascatore, Clarkson University

Shelby Frost, Georgia State University Sudip Ghosh, Penn State University-Berks Daniel Giedeman, Grand Valley State University Scott Gilbert, Southern Illinois University James Giordano, Villanova University Susan Glanz, St. John's University Lowell Glenn, Utah Valley University Terri Gonzales, Delgado Community College Michael Goode, Central Piedmont Community College Moonsu Han, North Shore Community College Charlie Harrington, Nova Southeastern University, Main Virden Harrison, Modesto Junior College Richard R. Hawkins, University of West Florida Kim Hawtrey, Hope College Glenn Haynes, Western Illinois University Mark Healy, Harper College Dennis Heiner, College of Southern Idaho Michael Heslop, Northern Virginia Community College, Annandale Calvin Hoy, County College of Morris Jesse Hoyt Hill, Tarrant County College Jim Hubert, Seattle Central Community College Greg W. Hunter, California State Polytechnic University, Pomona Christos Ioannou, University of Minnesota-Minneapolis Faridul Islam, Utah Valley University Mahshid Jalilvand, University of Wisconsin-Stout Ricot Jean, Valencia Community College-Osceola Jonatan Jelen, City College of New York Stephen Kaifa, County College of Morris Brad Kamp, University of South Florida, Sarasota-Manatee Gus Karam, Pace University, Pleasantville Kevin Kelley, Northwest Vista College Chris Klein, Middle Tennessee State University Barry Kotlove, Edmonds Community College Richard Kramer, New England College Felix Kwan, Maryville University Ted Labay, Bishop State Community College Tina Lance, Germanna Community College-Fredericksburg Sarah Leahy, Brookdale Community College Yu-Feng Lee, New Mexico State University-Las Cruces Adam Y.C. Lei, Midwestern State University Phillip Letting, Harrisburg Area Community College Brian Lynch, Lake Land College Zagros Madjd-Sadjadi, Winston-Salem State University Laura Maghoney, Solano Community College Vincent Mangum, Grambling State University Benjamin Matta, New Mexico State University-Las Cruces Pete Mavrokordatos, Tarrant County College-Northeast Campus Frederick May, Trident Technical College Katherine McClain, University of Georgia Michael McIntyre, Copiah-Lincoln Community College Robert McKizzie, Tarrant County College-Southeast Campus Kevin McWoodson, Moraine Valley Community College Edwin Mensah, University of North Carolina at Pembroke Randy Methenitis, Richland College Ida Mirzaie, The Ohio State University

David Mitch, University of Maryland-Baltimore County Ramesh Mohan, Bryant University Daniel Morvey, Piedmont Technical College Shahriar Mostashari, Campbell University Stefan Mullinax, College of Lake County Ted Muzio, St. John's University Cliff Nowell, Weber State University Alex Obiya, San Diego City College Albert Okunade, University of Memphis Mary Ellen Overbay, Seton Hall University Tammy Parker, University of Louisiana at Monroe Alberto Alexander Perez, Harford Community College David Petersen, American River College Mary Anne Pettit, Southern Illinois University-Edwardsville Jeff Phillips, Morrisville State College Robert Poulton, Graceland University Dezzie Prewitt, Rio Hondo College Joe Prinzinger, Lynchburg College Jaishankar Raman, Valparaiso University Natalie Reaves, Rowan University Virginia Reilly, Ocean County College Tim Reynolds, Alvin Community College Jose Rafael Rodriguez-Solis, Nova Community College, Annandale John Romps, Saint Anselm College Melissa Rueterbusch, Mott Community College Tom Scheiding, Elizabethtown College Amy Schmidt, Saint Anselm College Ron Schuelke, Santa Rosa Junior College Sangheon Shin, Alabama State University Alexandra Shiu, McLennan Community College Dorothy Siden, Salem State University Robert Simonson, Minnesota State University, Mankato Timothy Simpson, Central New Mexico Community College Jonathan Sleeper, Indian River State College Jose Rodriguez Solis, Northern Virginia Community College Camille Soltau-Nelson, Oregon State University Robert Sonora, Fort Lewis College Maritza Sotomayor, Utah Valley University, Orem Nick Spangenberg, Ozarks Technical Community College Dennis Spector, Naugatuck Valley Community College Thomas Stevens, University of Massachusetts, Amherst Tamika Steward, Tarrant County College, Southeast Robin Sturik, Cuyahoga Community College Western-Parma Travis Taylor, Christopher Newport University Ross Thomas, Central New Mexico Community College Mark Thompson, Augusta State University Deborah Thorsen, Palm Beach State College Michael Toma, Armstrong Atlantic State University Dosse Toulaboe, Fort Hays State University Jeff Vance, Sinclair Community College Cheryl Wachenheim, North Dakota State University-Fargo Christine Wathen, Middlesex County College Wendy Wysocki, Monroe County Community College Edward Zajicek, Winston-Salem State University Sourushe Zandvakili, University of Cincinnati



Required=Results



McGraw-Hill Connect[®] Learn Without Limits

Connect is a teaching and learning platform that is proven to deliver better results for students and instructors.

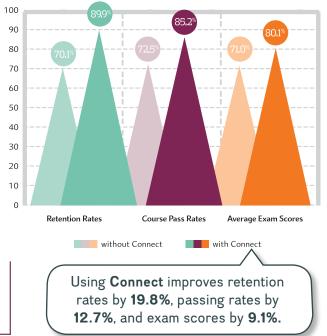
Connect empowers students by continually adapting to deliver precisely what they need, when they need it, and how they need it, so your class time is more engaging and effective.

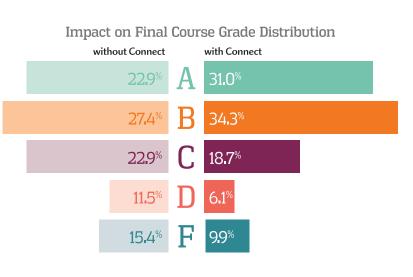
73% of instructors who use **Connect** require it; instructor satisfaction **increases** by 28% when **Connect** is required.

Analytics-

Connect Insight[®]

Connect Insight is Connect's new oneof-a-kind visual analytics dashboard that provides at-a-glance information regarding student performance, which is immediately actionable. By presenting assignment, assessment, and topical performance results together with a time metric that is easily visible for aggregate or individual results, Connect Insight gives the user the ability to take a just-in-time approach to teaching and learning, which was never before available. Connect Insight presents data that helps instructors improve class performance in a way that is efficient and effective. Connect's Impact on Retention Rates, Pass Rates, and Average Exam Scores





Adaptive



More students earn A's and B's when they use McGraw-Hill Education Adaptive products.

SmartBook[®]

Proven to help students improve grades and study more efficiently, SmartBook contains the same content within the print book, but actively tailors that content to the needs of the individual. SmartBook's adaptive technology provides precise, personalized instruction on what the student should do next, guiding the student to master and remember key concepts, targeting gaps in knowledge and offering customized feedback, and driving the student toward comprehension and retention of the subject matter. Available on tablets, SmartBook puts learning at the student's fingertips—anywhere, anytime.

Over 8 billion questions have been answered, making McGraw-Hill Education products more intelligent, reliable, and precise.

www.mheducation.com

THF ADAPTIVE READING EXPERIENCE DESIGNED TO TRANSFORM THE WAY STUDENTS READ

STUDENTS WANT SMARTBOOK[®]



Quiz feature available within SmartBook to help them study.

100

00%

of students reported having reliable access to off-campus wifi.

of students say they would purchase SmartBook over print alone.

of students reported that SmartBook would impact their study skills in a positive way.

Mc Graw

Education

Findings based on 2015 focus group rest administered by McGraw-Hill Education

BRIEF CONTENTS

Preface

PART ONE

Introduction to Economics and the Economy

- 1 Limits, Alternatives, and Choices
- 2 The Market System and the Circular Flow

PART TWO

Price, Quantity, and Efficiency

3 Demand, Supply, and Market Equilibr	ium
---------------------------------------	-----

4 Market Failures: Public Goods and Externalities5 Government's Role and Government Failure

PART THREE

GDP, Growth, and Instability

- An Introduction to Macroeconomics 123Measuring Domestic Output and National Income 137
- 8 Economic Growth
- 9 Business Cycles, Unemployment, and Inflation

PART FOUR

Macroeconomic Models and Fiscal Policy

10	Basic Macroeconomic Relationships	201
11	The Aggregate Expenditures Model	221
12	Aggregate Demand and Aggregate Supply	243
13	Fiscal Policy, Deficits, and Debt	266

x **PART FIVE**

1

27

47

76

102

158

179

Money, Banking, and Monetary Policy

14	Money, Banking, and Financial Institutions	289
15	Money Creation	308
16	Interest Rates and Monetary Policy	323
17	Financial Economics	352

PART SIX

Extensions and Issues

18	Extending the Analysis of Aggregate Supply	373
19	Current Issues in Macro Theory and Policy	393

PART SEVEN

International Economics

20 21	International Trade The Balance of Payments, Exchange Rates,	410
	and Trade Deficits	436
22	The Economics of Developing Countries	463
	Glossary	G1
	Index	IND1

List of Key Graphs	ix
Preface	X
Reviewers	xviii

1

PART ONE Introduction to Economics and the Economy

Chapter 1

Chapter I	
Limits, Alternatives, and Choices	2
The Economic Perspective Scarcity and Choice / Purposeful Behavior / Marginal Analysis: Comparing Benefits and Costs Consider This: Free for All? 3 Consider This: Fast-Food Lines 4	3
Theories, Principles, and Models	4
Microeconomics and Macroeconomics Microeconomics / Macroeconomics / Positive and Normative Economics	5
Individual's Economizing Problem Limited Income / Unlimited Wants / A Budget Line Consider This: Did Zuckerberg, Seacrest, and Swift Make Bad Choices? 8	6
Society's Economizing Problem Scarce Resources / Resource Categories	9
Production Possibilities Model Production Possibilities Table / Production Possibilities Curve / Law of Increasing Opportunity Costs / Optimal Allocation Consider This: The Economics of War 12	9
Unemployment, Growth, and the Future A Growing Economy / Present Choices and Future Possibilities / A Qualification: International Trade Last Word: Pitfalls to Sound Economic Reasoning 16	13
Chapter 1 Appendix: Graphs and Their Meaning	21
Chapter 2	
The Market System and the Circular Flow	27
Economic Systems Laissez-Faire Capitalism / The Command System / The Market System	27
Characteristics of the Market System Private Property / Freedom of Enterprise and Choice / Self-Interest / Competition / Markets and Prices / Technology and Capital Goods / Specialization / Use of Money / Active, but Limited, Government	29
Five Fundamental Questions What Will Be Produced? / How Will the Goods and Services Be Produced? / Who Will Get the Output? / How Will the System Accommodate Change? / How Will the System Promote Progress?	32
Consider This: <i>McHits and McMisses 33</i> The "Invisible Hand"	36
The Demise of the Command Systems / The Incentive Problem	00

Consider This: The Two Koreas 37

CONTENTS

Contents xxv

37	Externalities	88
	Negative Externalities / Positive Externalities /	
	Government Intervention /	
39	Consider This: The Fable of the Bees 90	
	Society's Optimal Amount of Externality Reduction	91
	MC, MB, and Equilibrium Quantity / Shifts in Locations of	
	the Curves / Government's Role in the Economy	
	Last Word: Carbon Dioxide Emissions, Cap and Trade, and	
	Carbon Taxes 93	
	Chapter 4 Appendix: Information Failures	98

Chapter 5

Government's Role and Government Failure	102
Government's Economic Role Government's Right to Coerce / The Problem of Directing and Managing Government Consider This: Does Big Government Equal Bad Government? 103	102
Government Failure Representative Democracy and the Principal-Agent Problem / Clear Benefits, Hidden Costs / Unfunded Liabilities / Chronic Budget Deficits / Misdirection of Stabilization Policy / Limited and Bundled Choice / Bureaucracy and Inefficiency / Inefficient Regulation and Intervention / Corruption / Imperfect Institutions Consider This: Mohair and the Collective Action Problem 105	104
Consider This: Government, Scofflaw 108 Last Word: "Government Failure" in the News 112 Chapter 5 Appendix: Public Choice Theory and Voting Paradoxes	115
Consider This: Voter Failure 118 PART THREE	
GDP, Growth, and Instability	122

Chapter 6

An Introduction to Macroeconomics	123
Performance and Policy	123
The Miracle of Modern Economic Growth	125
Saving, Investment, and Choosing between Present and Future Consumption	126
Banks and Other Financial Institutions Consider This: <i>Economic versus Financial</i> <i>Investment 127</i>	
Uncertainty, Expectations, and Shocks The Importance of Expectations and Shocks / Demand Shocks and Sticky Prices / Example: A Single Firm Dealing with Demand Shocks and Sticky Prices / Generalizing from a Single Firm to the Entire Economy Consider This: The Great Recession 131	127
How Sticky Are Prices?	131
Categorizing Macroeconomic Models Using Price Stickiness Last Word: Debating the Great Recession 133	132

The Circular Flow Model Households / Businesses / Product Market / Resource Market

How the Market System Deals with Risk

The Profit System / Shielding Employees and Suppliers from Business Risk / Benefits of Restricting Business Risk to Owners **Consider This:** *Insurance* 40

Last Word: Shuffling the Deck 41

PART TWO

Price,	Quantity,	and	Efficiency	46

Chapter 3

Demand, Supply, and Market Equilibrium	47
Markets	48
Demand Law of Demand / The Demand Curve / Market Demand / Changes in Demand / Changes in Quantity Demanded	48
Supply	53
Law of Supply / The Supply Curve / Market Supply / Determinants of Supply / Changes in Supply / Changes in Quantity Supplied	
Market Equilibrium Equilibrium Price and Quantity / Rationing Function of Prices / Efficient Allocation Consider This: Uber and Dynamic Pricing 58	56
Changes in Supply, Demand, and Equilibrium Changes in Demand / Changes in Supply / Complex Cases Consider This: Salsa and Coffee Beans 60	58
Application: Government-Set Prices Price Ceilings on Gasoline / Rent Controls / Price Floors on Wheat Last Word: Student Loans and Tuition Costs 62	60
Chapter 3 Appendix: Additional Examples of Supply and Demand	69
Chapter 4	
Market Failures: Public Goods and	
Externalities	76
Market Failures in Competitive Markets Demand-Side Market Failures / Supply-Side Market Failures	77
Efficiently Functioning Markets Consumer Surplus / Producer Surplus / Efficiency Revisited / Efficiency Losses (or Deadweight Losses)	77
Public Goods Private Goods Characteristics / Public Goods Characteristics / Optimal Quantity of a Public Good / Demand for Public Goods / Comparing MB and MC / Cost-Benefit Analysis / Quasi-Public Goods / The Reallocation Process Consider This: Street Entertainers 84	82

Consider This: Responding to Digital Free Riding 85

Chapter 7

Chapter 7	
Measuring Domestic Output and National Income	137
Assessing the Economy's Performance Gross Domestic Product / A Monetary Measure / Avoiding Multiple Counting / GDP Excludes Nonproduction Transactions / Two Ways of Looking at GDP: Spending and Income	137
The Expenditures Approach Personal Consumption Expenditures (<i>C</i>) / Gross Private Domestic Investment (I_g) / Government Purchases (<i>G</i>) / Net Exports (X_n) / Putting It All Together: GDP = $C + I_g + G + X_n$ Consider This: Stocks versus Flows 143	140
The Income Approach Compensation of Employees / Rents / Interest / Proprietors' Income / Corporate Profits / Taxes on Production and Imports / From National Income to GDP	144
Other National Accounts Net Domestic Product / National Income / Personal Income / Disposable Income / The Circular Flow Revisited	145
Nominal GDP versus Real GDP Adjustment Process in a One-Product Economy / An Alternative Method / Real-World Considerations and Data	147
Shortcomings of GDP Nonmarket Activities / Leisure / Improved Product Quality / The Underground Economy / GDP and the Environment / Composition and Distribution of Output / Noneconomic Sources of Well-Being / The Importance of Intermediate Output Last Word: Magical Mystery Tour 153	151
Chapter 8	
Economic Growth	158
Economic Growth Growth as a Goal / Arithmetic of Growth / Growth in the United States	159
Modern Economic Growth The Uneven Distribution of Growth / Catching Up Is Possible / Institutional Structures That Promote Modern Economic Growth Consider This: Economic Growth Rates Matter! 163 Consider This: Patents and Innovation 164	160
Determinants of Growth Supply Factors / Demand Factor / Efficiency Factor / Production Possibilities Analysis	165
Accounting for Growth Labor Inputs versus Labor Productivity / Technological Advance / Quantity of Capital / Education and Training / Economies of Scale and Resource Allocation Consider This: Women, the Labor Force, and Economic	167

Recent Fluctuations in the Average Rate of Productivity Growth

Growth 168

Reasons for the Rise in the Average Rate of Productivity Growth between 1995 and 2010 / Implications for Economic Growth / The Recent Productivity Slow Down

The Antigrowth View / In Defense of Economic Growth Last Word: Can Economic Growth Survive Population Decline? 174 Chapter 9 Business Cycles, Unemployment, and Inflation 179 The Business Cycle 179 Phases of the Business Cycle / Causation: A First Glance / Cyclical Impact: Durables and Nondurables Unemployment 182 Measurement of Unemployment / Types of Unemployment / Definition of Full Employment / Economic Cost of Unemployment / Noneconomic Costs / International Comparisons Consider This: Downwardly Sticky Wages and Unemployment 183 Inflation 188 Meaning of Inflation / Measurement of Inflation / Facts of Inflation / Types of Inflation / Complexities / Core Inflation Consider This: Clipping Coins 190 **Redistribution Effects of Inflation** 191 Nominal and Real Income / Anticipations / Who Is Hurt by Inflation? / Who Is Unaffected or Helped by Inflation? / Anticipated Inflation / Negative Nominal Interest Rates / Other Redistribution Issues Consider This: The Specter of Deflation 194 **Does Inflation Affect Output?** 194 Cost-Push Inflation and Real Output / Demand-Pull Inflation and Real Output / Hyperinflation Last Word: Unemployment after the Great Recession 195

173

Is Growth Desirable and Sustainable?

PART FOUR Macroeconomic Models and Fiscal Policy 200

10

170

Chapter 10	
Basic Macroeconomic Relationships	201
The Income-Consumption and Income-Saving Relationships The Consumption Schedule / The Saving Schedule / Average and Marginal Propensities	201
Nonincome Determinants of Consumption and Saving Other Important Considerations Consider This: The Great Recession and the Paradox of Thrift 208	206
The Interest-Rate-Investment Relationship Expected Rate of Return / The Real Interest Rate / Investment Demand Curve	208
Shifts of the Investment Demand Curve Instability of Investment Consider This: The Great Recession and the Investment Riddle 213	211

The Multiplier Effect
Rationale / The Multiplier and the Marginal
Propensities / How Large Is the Actual Multiplier Effect?
Last Word: Toppling Dominoes 216

Chapter 11

The Aggregate Expenditures	
Model	221
Assumptions and Simplifications	222
Consumption and Investment Schedules	222
Equilibrium GDP: $C + I_g = GDP$ Tabular Analysis / Graphical Analysis	223
Other Features of Equilibrium GDP Saving Equals Planned Investment / No Unplanned Changes in Inventories	226
Changes in Equilibrium GDP and the Multiplier	227
Adding International Trade Net Exports and Aggregate Expenditures / The Net Export Schedule / Net Exports and Equilibrium GDP / International Economic Linkages	228
Adding the Public Sector Government Purchases and Equilibrium GDP / Taxation and Equilibrium GDP	231
Equilibrium versus Full-Employment GDP Recessionary Expenditure Gap / Inflationary Expenditure Gap / Application: The Recession of 2007–2009 Last Word: Say's Law, the Great Depression, and Keynes 237	234

Chapter 12

Aggregate Demand and Aggregate Supply
Aggregate Demand Aggregate Demand Curve
Changes in Aggregate Demand Consumer Spending / Investment Spending / Government Spending / Net Export Spending
Aggregate Supply Aggregate Supply in the Immediate Short Run / Aggregate Supply in the Short Run / Aggregate Supply in the Long Run / Focusing on the Short Run
Changes in Aggregate Supply Input Prices / Productivity / Legal-Institutional Environment
Equilibrium in the AD-AS Model
Changes in Equilibrium Increases in AD: Demand-Pull Inflation / Decreases in AD: Recession and Cyclical Unemployment / Decreases in AS: Cost-Push Inflation / Increases in AS: Full Employment with Price-Level Stability Consider This: Ratchet Effect 256 Last Word: Stimulus and the Great Recession 258
Chapter 32 Appendix: The Relationship of the Aggregate Demand Curve to the Aggregate

Aggregate Demand Curve to the Aggregate

Expenditures Model

213 Chapter 13 Fiscal Policy, Deficits, and Debt 266 266 Fiscal Policy and the AD-AS Model Expansionary Fiscal Policy / Contractionary Fiscal Policy / Policy Options: G or T? **Built-In Stability** 270 Automatic or Built-In Stabilizers 21 **Evaluating How Expansionary or Contractionary** 22 **Fiscal Policy Is Determined** 271 Cyclically Adjusted Budget 22 **Recent and Projected U.S. Fiscal Policy** 273 23 Fiscal Policy from 2000 to 2007 / Fiscal Policy during and after the Great Recession / Past and Projected 26 Budget Deficits and Surpluses Problems, Criticisms, and Complications of Implementing Fiscal Policy 275 27 Problems of Timing / Political Considerations / Future Policy 28 Reversals / Offsetting State and Local Finance / Crowding-

	Out Effect / Current Thinking on Fiscal Policy	0	
	The U.S. Public Debt		278
,	Ownership / Debt and GDP / International		
	Comparisons / Interest Charges / False		
	Concerns / Bankruptcy / Burdening Future		
	Generations / Substantive Issues / Income		
l	Distribution / Incentives / Foreign-Owned Public		
	Debt / Crowding-Out Effect Revisited		
	Last Word: The Social Security and Medicare		
	Shortfalls 282		

PART FIVE

Money, Banking, and Monetary Policy 288

Chapter 14

243

244	Money, Banking, and Financial Institutions	289
245	The Functions of Money	290
245	The Components of the Money Supply Money Definition M1 / Money Definition M2 Consider This: Are Credit Cards Money? 293	290
240	What "Backs" the Money Supply? Money as Debt / Value of Money / Money and Prices / Stabilizing Money's Purchasing Power	293
251	The Federal Reserve and the Banking System Historical Background / Board of Governors / The 12 Federal Reserve Banks / FOMC / Commercial Banks and Thrifts	295
253 253	Fed Functions, Responsibilities, and Independence Federal Reserve Independence	298
	The Financial Crisis of 2007 and 2008 The Mortgage Default Crisis / Securitization / Failures and Near-Failures of Financial Firms	299
	The Policy Response to the Financial Crisis The Treasury Bailout: TARP / The Fed's Lender-of- Last- Resort Activities	301
263	The Postcrisis U.S. Financial Services Industry Last Word: Extend and Pretend 304	302

xxviii Contents

Chapter 15

Chapter 15		Some Popul
Money Creation	308	Stocks /
The Fractional Reserve System Illustrating the Idea: The Goldsmiths / Significant Characteristics of Fractional Reserve Banking	308	Calculating Percentag Relationsł of Return
A Single Commercial Bank Transaction 1: Creating a Bank / Transaction 2: Acquiring Property and Equipment / Transaction 3: Accepting Deposits / Transaction 4: Depositing Reserves in a Federal Reserve Bank / Transaction 5: Clearing a Check Drawn against the Bank	309	Consider Arbitrage Risk Diversifica Comparing
Money-Creating Transactions of a Commercial Bank Transaction 6: Granting a Loan / Transaction 7: Buying Government Securities / Profits, Liquidity, and the Federal	313	Average E Risk and A Free Rate The Securit
Funds Market The Banking System: Multiple-Deposit Expansion The Banking System's Lending Potential	316	Security N Last Word Funds 36
The Monetary Multiplier Reversibility: The Multiple Destruction of Money Last Word: Banking, Leverage, and Financial Instability 319	318	PART SIX Extensio
Chapter 16		Chapter 18
Interest Rates and Monetary Policy	323	Extending Supply
Interest Rates The Demand for Money / The Equilibrium Interest Rate / Interest Rates and Bond Prices	323	From Short Short-Run
The Consolidated Balance Sheet of the Federal Reserve Banks Assets / Liabilities	326	Supply / Applying th e Demand-F
Tools of Monetary Policy Open-Market Operations / The Reserve Ratio / The Discount Rate / Interest on Reserves / Relative	327	Cost-Push Recessior Growth w
Importance Consider This: Repo, <i>Man 331</i>		The Inflatio The Phillip Phillips Cu
Targeting the Federal Funds Rate Expansionary Monetary Policy / Restrictive Monetary Policy / The Taylor Rule	333	The Long-R Short-Run Curve / [
Monetary Policy, Real GDP, and the Price Level Cause-Effect Chain / Effects of an Expansionary Monetary Policy / Effects of a Restrictive Monetary Policy	338	Taxation an Taxes and Invest / 1 Curve / F
Monetary Policy: Evaluation and Issues Recent U.S. Monetary Policy / Problems and Complications	342	Consider Last Word
Last Word: Less Than Zero 344	245	Chapter 19
The "Big Picture"	345	Current I
Chapter 17		What Cause Mainstrea

Chapter 17	
Financial Economics	352
Financial Investment	353
Present Value Compound Interest / The Present Value Model / Applications	353

Como Donulas Investmente	250
Some Popular Investments Stocks / Bonds / Mutual Funds	356
Calculating Investment Returns Percentage Rates of Return / The Inverse Relationship between Asset Prices and Rates	358
of Return Consider This: Corporate Ownership 358	
Arbitrage	359
Risk	359
Diversification	
Comparing Risky Investments Average Expected Rate of Return / Beta / Relationship of Risk and Average Expected Rates of Return / The Risk- Free Rate of Return	361
The Security Market Line Security Market Line: Applications Last Word: Index Funds versus Actively Managed Funds 367	363
PART SIX	
Extensions and Issues	372
Chapter 18	
Extending the Analysis of Aggregate	
Supply	373
From Short Run to Long Run	374
Short-Run Aggregate Supply / Long-Run Aggregate Supply / Long-Run Equilibrium in the AD-AS Model	
Applying the Extended AD-AS Model Demand-Pull Inflation in the Extended AD-AS Model / Cost-Push Inflation in the Extended AD-AS Model / Recession and the Extended AD-AS Model / Economic Growth with Ongoing Inflation	376
The Inflation-Unemployment Relationship The Phillips Curve / Aggregate Supply Shocks and the Phillips Curve	380
The Long-Run Phillips Curve Short-Run Phillips Curve / Long-Run Vertical Phillips Curve / Disinflation	384
Taxation and Aggregate Supply Taxes and Incentives to Work / Incentives to Save and Invest / The Laffer Curve / Criticisms of the Laffer Curve / Rebuttal and Evaluation Consider This: Sherwood Forest 387 Last Word: Do Tax Increases Reduce Real GDP? 388	38
Chapter 19	
Current Issues in Macro Theory and Policy	393
What Causes Macro Instability? Mainstream View / Monetarist View / Real-Business- Cycle View / Coordination Failures Consider This: Too Much Money? 396	393
Does the Economy "Self-Correct"? New Classical View of Self-Correction / Mainstream View of Self-Correction	397

Rules or Discretion? In Support of Policy Rules / In Defense of Discretionary Stabilization Policy / Policy Successes	401						
Consider This: On the Road Again 401 Summary of Alternative Views Last Word: Market Monetarism 405							
PART SEVEN							
International Economics	409						
Chapter 20							
International Trade	410						
Some Key Trade Facts	411						
The Economic Basis for Trade	412						
Comparative Advantage / Two Isolated							
Nations / Specializing Based on Comparative Advantage / Terms of Trade / Gains from Trade / Trade							
with Increasing Costs / The Case for Free Trade							
Consider This: A CPA and a House Painter 413							
Consider This: <i>Misunderstanding the Gains from</i>							
Trade 418							
Supply and Demand Analysis of Exports and Imports	419						
Supply and Demand in the United States / Supply	419						
and Demand in Canada / Equilibrium World Price,							
Exports, and Imports							
Trade Barriers and Export Subsidies	423						
Economic Impact of Tariffs / Economic Impact of							
Quotas / Net Costs of Tariffs and Quotas Consider This: Buy American? 423							
The Case for Protection: A Critical Review	425						
Military Self-Sufficiency Argument / Diversification-							
for-Stability Argument / Infant Industry Argument /							
Protection-against-Dumping Argument / Increased Domestic Employment Argument / Cheap Foreign Labor							
Argument							
Multilateral Trade Agreements and							
Free-Trade Zones	428						
General Agreement on Tariffs and Trade / World Trade							
Organization / The European Union / North American Free Trade Agreement / Recognizing Those Hurt by Free							
Trade / Trade Adjustment Assistance / Offshoring of Jobs							
Last Word: Petition of the Candlemakers, 1845 431							

The Balance of Payments, Exchange Rates, and Trade Deficits	120
	436
International Financial Transactions	436
The Balance of Payments Current Account / Capital and Financial Account / Why the Balance?	437
Flexible Exchange Rates Depreciation and Appreciation / Determinants of Exchange Rates / Disadvantages of Flexible Exchange Rates	440
Fixed Exchange Rates Foreign Exchange Market / Official Reserves / The Sizes of Currency Purchases and Sales / Small and Alternating Changes in FX Reserves and the Domestic Money Supply / Large and Continuous Changes in FX Reserves and the Domestic Money Supply / Confusing Payments Terminology Consider This: China's Inflationary Peg 448	445
The Current Exchange Rate System: The Managed Float	450
Recent U.S. Trade Deficits Causes of the Trade Deficits / Implications of U.S. Trade Deficits Last Word: Are Common Currencies Common Sense? 454	452
Chapter 21 Appendix Previous International	
	459
Exchange-Rate Systems	459
Exchange-Rate Systems Chapter 22	459 463
Exchange-Rate Systems <mark>Chapter 22</mark> The Economics of Developing Countries	
	463 463
Exchange-Rate Systems Chapter 22 The Economics of Developing Countries The Rich and the Poor Classifications / Comparisons / Growth, Decline, and Income Gaps / The Human Realities of Poverty Obstacles to Economic Development Natural Resources / Human Resources / Capital Accumulation / Technological Advance / Sociocultural	463 463 466
Exchange-Rate Systems Chapter 22 The Economics of Developing Countries The Rich and the Poor Classifications / Comparisons / Growth, Decline, and Income Gaps / The Human Realities of Poverty Obstacles to Economic Development Natural Resources / Human Resources / Capital Accumulation / Technological Advance / Sociocultural and Institutional Factors	463

Glossary	G1
Index	IND1

Selected Economics Statistics for Various Years, 1929–1990

Statistics in rows 1–5 are in billions of dollars in the year specified. Numbers may not add to totals because of rounding.

GDP AND INCOME DATA	1929	1933	1940	1942	1944	1946	1948	1950	1958	1960	1962	
1 Gross domestic product	104.6	57.2	102.9	166.0	224.6	227.8	247.8	300.2	482.0	543.3	605.1	
1A Personal consumption	77.4	45.9	71.3	89.0	108.6	144.3	175.0	192.2	296.0	331.6	363.1	
expenditures												
1B Gross private domestic investment	17.2	2.3	14.6	11.8	9.2	33.1	50.3	56.5	70.9	86.5	97.0	
1C Government purchases	9.6	8.9	15.6	65.5	108.7	43.2	44.0	50.7	114.5	121.0	140.9	
1D Net exports of goods and services	0.4	0.1	1.5	-0.3	-2.0	7.2	5.5	0.7	0.5	4.2	4.1	
2 Net domestic product	94.2	49.2	92.3	151.1	203.2	202.0	243.4	266.8	419.6	475.4	531.0	
3 National income	94.2	49.0	91.5	152.4	201.1	201.5	245.1	267.1	421.7	479.9	535.2	
3A Wages and salaries	51.4	29.8	52.8	88.1	124.4	122.6	144.5	158.5	265.1	301.9	332.9	
3B Rent	6.1	2.9	3.8	5.5	6.3	6.9	7.5	8.8	14.8	16.5	18	
3C Interest	4.6	4	3.3	3.2	2.4	1.9	2.6	3.2	9.6	10.7	14.3	
3D Profits	10.8	-0.2	9.9	20.8	25	18.2	31.4	36.1	43.9	54.7	64	
3E Proprietor's income	14.0	5.3	12.2	23.3	29.3	35.7	39.3	37.5	50.2	50.6	55.2	
3F Taxes on production and imports*	7.3	7.2	9.5	11.5	13.7	16.2	19.8	23.0	38.1	45.5	50.8	
4 Personal income	85.3	47.2	79.4	126.7	169.7	182.7	213.7	233.9	379.5	422.5	469.1	
5 Disposable income	83.5	46.4	77.7	121.8	152.0	165.5	194.5	215.0	340.9	376.5	417.5	
6 Disposable income per capita	685	369	588	903	1,099	1,170	1,326	1,417	1,958	2,083	2,238	
7 Personal saving as percent of DI	4.7	-0.8	6.8	26.2	27.9	11.8	8.9	9.3	11.4	10.0	11.1	
OTHER STATISTICS	1929	1933	1940	1942	1944	1946	1948	1950	1958	1960	1962	
8 Real GDP (billions of 2009 dollars)	1,055.6	777.6	1,265.0	1,770.3	2,237.5	1,959.0	2,018.0	2,181.9	2,832.6	3,105.8	3,379.9	
9 Economic growth rate (change in real GDP)	-	-1.3	8.8	18.9	8.0	-11.6	4.1	8.7	-0.7	2.6	6.1	
10 Consumer Price Index (1982–1984 = 100)	17.1	13.0	14.0	16.3	17.6	19.5	24.1	24.1	28.9	29.6	30.2	
11 Rate of inflation (percent change in CPI)	0.0	-5.1	0.7	10.9	1.7	8.3	8.1	1.3	2.8	1.7	1.0	
12 Money supply, M1 (billions of \$)	26.6	19.9	39.7	55.4	85.3	106.5	112.5	114.1	134.8	140.7	147.8	
13 Federal funds interest rate (%)	-	-	-	-	-	-	1.75	2.07	1.57	3.22	2.71	
14 Prime interest rate (%)	5.50	1.50	1.50	1.50	1.50	1.50	1.75	2.07	3.83	4.82	4.50	
15 Population (millions)	121.8	125.6	132.1	134.9	138.4	141.4	146.6	152.3	174.9	180.7	186.5	
16 Civilian labor force (millions)	49.2	51.6	55.6	56.4	54.6	57.5	60.6	62.2	67.6	69.6	70.6	
16A Employment (millions)	47.6	38.8	47.5	53.8	54.0	55.3	58.3	58.9	63.0	65.8	66.7	
16B Unemployment (millions)	1.6	12.8	8.1	2.7	0.7	2.3	2.3	3.3	4.6	3.9	3.9	
17 Unemployment rate (%)	3.2	24.9	14.6	4.7	1.2	3.9	3.8	5.3	6.8	5.5	5.5	
18 Productivity growth, business sector (%)	-	-	-	-	-	-	4.4	8.2	2.9	1.8	4.6	
19 After-tax manufacturing profit per dollar of sales (cents)	-	-	-	-	-	-	7.0	7.1	4.2	4.4	4.5	
20 Price of crude oil (U.S. average, dollars per barrel)	1.27	0.67	1.02	1.19	1.21	1.41	2.60	2.51	3.01	2.88	2.90	
21 Federal budget surplus (+) or deficit (-) (billions of dollars)	0.7	-2.6	-2.9	-20.5	-47.6	-15.9	11.8	-3.1	-2.8	0.3	-7.1	
22 Public debt (billions of dollars)	16.9	22.5	50.7	79.2	204.1	271.0	252.0	256.9	279.7	290.5	302.9	
23 Trade balance on current account (billions of dollars)	-	-	-	-	-	4.9	2.4	-1.8	0.8	2.8	3.4	

*Combines items from other smaller accounts.

1964	1966	1968	1970	1972	1974	1976	1978	1980	1982	1984	1986	1988	1990	
685.	8 815.0	942.5	1,075.9	1,282.4	1,548.8	1,877.6	2,356.6	2,862.5	3,345.0	4,040.7	4,590.1	5,252.6	5,979.6	
411.	2 480.6	557.4	647.7	769.4	932.0	1,150.2	1,426.2	1,754.6	2,073.9	2,498.2	2,898.4	3,346.9	3,825.6	
112.	2 144.2	156.9	170.1	228.1	274.5	323.2	478.4	530.1	581.0	820.1	849.1	937.0	993.5	
155.	5 186.4	226.8	254.2	288.2	343.1	405.8	477.4	590.8	710.0	825.2	974.5	1,078.2	1,238.4	
6.	9 3.9	1.4	4.0	-3.4	-0.8	-1.6	-25.4	-13.1	-20.0	-102.7	-131.9	-109.4	-77.9	
603.	4 719.7	829.2	939.1	1,121.5	1,342.6	1,618.4	2,031.5	2,436.5	2,810.7	3,446.4	3,907.9	4,470.2	5,092.8	
608.	3 719.7	832.1	940.2	1,123.0	1,350.7	1,614.8	2,029.9	2,426.8	2,840.4	3,444.0	3,848.1	4,493.3	5,036.1	
376.	8 450.3	532.1	625.1	733.6	890.3	1,051.2	1,320.2	1,626.2	1,894.3	2,217.4	2,543.8	2,950	3,342.7	
18.	8 19.9	20.1	20.7	22.8	23.3	20.6	16.9	19.7	26.1	27.9	21.9	25.1	31.4	
17.	5 22.5	27.6	40.5	49.3	73.5	89.9	118.8	186.2	277.5	336.1	365.2	394.7	450.1	
77.	7 96.1	101.7	86.2	117.2	125.7	174.3	238.6	223.6	229.9	337.9	324.4	414.9	417.2	
59.	1 67.9	73.8	77.8	95.1	112.2	131	166	171.6	171.2	228.2	256.5	325.8	354.4	
58.	4 63.0	76.8	89.9	105.0	125.7	147.8	169.4	199.5	241.4	296.5	336.3	382.8	440.3	
528.	4 620.6	730.7	864.6	1,023.6	1,249.3	1,498.1	1,859.5	2,316.8	2,778.8	3,281.3	3,725.1	4,275.3	4,904.5	
476.	3 554.2	643.8	761.5	899.9	1,098.3	1,325.8	1,630.1	2,018.0	2,424.7	2,903.9	3,287.9	3,770.4	4,311.8	
2,482		3,207	3,713	4,287	5,135	6,079	7,322	8,861	10,442	12,284	13,661	15,386	17,235	
11.	5 11.1	11.2	12.6	12.1	12.9	11.1	10.2	10.6	11.5	10.7	8.2	7.8	7.8	
1964	4 1966	1968	1970	1972	1974	1976	1978	1980	1982	1984	1986	1988	1990	
3,730	5 4,234.9	4,564.7	4,717.7	5,128.8	5,390.2	5,669.3	6,260.4	6,443.4	6,484.3	7,277.2	7,852.1	8,465.4	8,945.4	
5.	8 6.6	4.9	0.2	5.2	-0.5	5.4	5.6	-0.2	-1.9	7.3	3.5	4.2	1.9	
31.	0 32.4	34.8	38.8	41.8	49.3	56.9	65.2	82.4	96.5	103.9	109.6	118.3	130.7	
1.	3 2.9	4.2	5.7	3.2	11.0	5.8	7.6	13.5	6.2	4.3	1.9	4.1	5.4	
160.	3 172.0	197.4	214.4	249.2	274.2	306.2	357.3	408.5	474.8	551.6	724.7	786.7	824.7	
	50 5.11	5.66	7.18	4.43	10.50	5.05	7.93	13.36	12.26	10.23	6.81	7.57	8.10	
	50 5.63	6.31	7.91	5.25	10.80	6.84	9.06	15.27	14.86	12.04	8.33	9.32	10.01	
191.		200.7	205.1	209.9	213.9	218.0	222.6	227.2	231.7	235.8	240.1	244.5	249.5	
73.		78.7	82.8	87.0	91.9	96.2	102.3	106.9	110.2	113.5	117.8	121.7	125.8	
69.	3 72.9	75.9	78.7	82.2	86.8	88.8	96.0	99.3	99.5	105.0	109.6	115.0	118.8	
3.	8 2.9	2.8	4.1	4.9	5.2	7.4	6.2	7.6	10.7	8.5	8.2	6.7	7.0	
5.	2 3.8	3.6	4.9	5.6	5.6	7.7	6.1	7.1	9.7	7.5	7.0	5.5	5.6	
3.	4 4.1	3.4	2.0	3.2	-1.7	3.2	1.1	-0.2	-0.8	2.7	2.9	1.5	2.1	
5.	4 5.6	5.2	4.5	4.4	6.4	5.5	5.3	5.6	4.4	4.8	4.6	6.6	4.8	
2.	88 2.88	2.94	3.18	3.39	6.87	8.19	9.00	21.59	28.52	25.88	12.51	12.58	20.03	
-5.	9 –3.7	-25.2	-2.8	-23.4	-6.1	-73.7	-59.2	-73.8	-128.0	-185.4	-221.2	-155.2	-221.0	
316.	1 328.5	368.7	380.9	435.9	483.9	629.0	776.6	909.0	1,137.3	1,564.6	2,120.5	2,601.1	3,206	
6.	8 3.0	0.6	2.3	-5.8	2.0	4.3	-15.1	2.3	-5.5	-94.3	-147.2	-121.2	-79.0	

Selected Economics Statistics for Various Years, 1991–2015

Statistics in rows 1–5 are in billions of dollars in the year specified. Numbers may not add to totals because of rounding.

GDP AND INCOME DATA	1991	1992	1993	1994	1995	1996	1997	1998	1999	2000	2001	
1 Gross domestic product	6,174.0	6,539.3	6,878.7	7,308.7	7,664.0	8,100.2	8,608.5	9,089.1	9,665.7	10,289.7	10,625.3	
1A Personal consumption	3,960.2	4,215.7	4,471.0	4,741.0	4.984.2	5.268.1	5.560.7	5,903.0	6.316.9	6,801.6	7,106.9	
expenditures	3,500.2	4,210.7	4,471.0	4,741.0	4,504.2	5,200.1	5,500.7	5,505.0	0,010.0	0,001.0	7,100.5	
1B Gross private domestic investment	944.3	1,013.0	1,106.8	1,256.5	1,317.5	1,432.1	1,595.6	1,735.3	1,884.2	2,033.8	1,928.6	
1C Government purchases	1,298.2	1,345.4	1,366.1	1,403.7	1,452.2	1,496.4	1,554.2	1,613.5	1,726.0	1,834.4	1,958.8	
1D Net exports of goods and services	-28.6	-34.8	-65.2	-92.5	-89.8	-96.4	-102.0	-162.7	-261.4	-380.1	-369.0	
2 Net domestic product	5,242.9	5,579.6	5,875.1	6,253.1	6,541.2	6,924.2	7,368.5	7,778.8	8,264.8	8,775.5	9,021.3	
3 National income	5,186.1	5,499.8	5,754.8	6,140.1	6,479.4	6,899.5	7,380.3	7,857.3	8,324.3	8,907.0	9,184.7	
3A Wages and salaries	3,452	3,671.1	3,820.7	4,010.1	4,202.6	4,422.1	4,714.7	5,077.8	5,410.3	5,856.6	6,046.5	
3B Rent	42.0	64.3	93.6	117.5	129.2	147.0	152.0	169.9	183.1	187.7	207.5	
3C Interest	408.5	383.7	371.4	365.9	376.5	381.9	414.7	477.8	488.0	565.0	566.4	
3D Profits	451.3	475.3	522.0	621.9	703.0	786.1	865.8	804.1	830.2	781.2	754.0	
3E Proprietor's income	356.0	402.4	430.5	459.5	484.5	547.4	587.9	644.2	700.4	757.8	836.8	
3F Taxes on production	476.3	503.0	516.6	565.2	583.6	615.0	645.2	683.5	712.3	758.7	773.5	
and imports*												
4 Personal income	5,071.1	5,410.8	5,646.8	5,934.7	6,276.5	6,661.9	7,075.0	7,587.7	7,983.8	8,632.8	8,987.1	
5 Disposable income	4,484.5	4,800.3	5,000.2	5,244.2	5,532.6	5,829.9	6,148.9	6,561.3	6,876.3	7,400.5	7,752.3	
6 Disposable income per capita	17,688	18,684	19,211	19,906	20,753	21,615	22,527	23,759	24,617	26,206	27,179	
7 Personal saving as percent of DI	8.2	8.9	7.4	6.3	6.4	5.9	5.7	6.2	4.3	4.0	4.3	
OTHER STATISTICS	1991	1992	1993	1994	1995	1996	1997	1998	1999	2000	2001	
8 Real GDP (billions of 2009 dollars)	8,938.9	9,256.7	9,510.8	9,894.7	10,163.7	10,549.5	11,022.9	11,513.4	12,071.4	12,565.2	12,684.4	
9 Economic growth rate (change in real GDP)	-0.1	3.6	2.7	4.0	2.7	3.8	4.5	4.4	4.8	4.1	1.0	
10 Consumer Price Index (1982–1984 = 100)	136.2	140.3	144.5	148.2	152.4	156.9	160.5	163.0	166.6	172.2	177.1	
11 Rate of inflation (percent change in CPI)	4.2	3.0	3.0	2.6	2.8	3.0	2.3	1.6	2.2	3.4	2.8	
12 Money supply, M1 (billions of \$)	897.0	1,024.9	1,129.8	1,150.8	1,127.5	1,081.3	1,072.8	1,096.1	1,122.9	1,087.9	1,182.9	
13 Federal funds interest rate (%)	5.69	3.52	3.02	4.20	5.84	5.30	5.46	5.35	4.97	6.24	3.89	
14 Prime interest rate (%)	8.46	6.25	6.00	7.14	8.83	8.27	8.44	8.35	7.99	9.23	6.92	
15 Population (millions)	252.2	255.0	257.8	260.3	262.8	265.2	267.8	270.2	272.7	282.2	285.0	
16 Civilian labor force (millions)	126.3	128.1	129.2	131.1	132.3	133.9	136.3	137.7	139.4	142.6	143.7	
16A Employment (millions)	117.7	118.5	120.3	123.1	124.9	126.7	129.6	131.5	133.5	136.9	136.9	
16B Unemployment (millions)	8.6	9.6	8.9	8.0	7.4	7.2	6.7	6.2	5.9	5.7	6.8	
17 Unemployment rate (%)	6.8	7.5	6.9	6.1	5.6	5.4	4.9	4.5	4.2	4.0	4.7	
18 Productivity growth, business sector (%)	1.5	4.2	0.5	0.9	0.0	2.9	1.8	3.0	3.5	3.5	3.0	
19 After-tax manufacturing profit per dollar of sales (cents)	4.1	3.1	3.7	5.5	6.0	6.5	6.7	6.0	6.4	6.9	5.7	
20 Price of crude oil (U.S. average, dollars per barrel)	16.54	15.99	14.25	13.19	14.62	18.46	17.23	10.87	15.56	26.72	21.84	
21 Federal budget surplus (+) or deficit (–) (billions of dollars)	-269.2	-290.3	-255.1	-203.2	-164.0	-107.4	-21.9	69.3	125.6	236.2	128.2	
22 Public debt (billions of dollars)	3,598.2	4,001.8	4,351.0	4,643.3	4,920.6	5,181.5	5,369.2	5,478.2	5,605.5	5,628.7	5,769.9	
23 Trade balance on current account (billions of dollars)	2.9	-51.6	-84.8	-121.6	-113.6	-124.8	-140.7	-215.1	-301.7	-416.3	-396.6	

*Combines items from other smaller accounts.

2002	2003	2004	2005	2006	2007	2008	2009	2010	2011	2012	2013	2014	2015**	
10,980.2	11,512.2	12,277.0	13,095.4	13,857.9	14,480.3	14,720.3	14,417.9	14,958.3	15,517.9	16,155.3	16,691.5	17,393.1	18,036.6	
7,385.3	7,764.4	8,257.8	8,790.3	9,297.5	9,744.4	10,005.5	9,842.9	10,201.9	10,689.3	11,050.6	11,361.2	11,863.4	12,283.7	
1,925.0	2,027.9	2,276.7	2,527.1	2,680.6	2,643.7	2,424.8	1,878.1	2,100.8	2,239.9	2,511.7	2,706.3	2,886.5	3,056.6	
2,094.9	2,220.8	2,357.4	2,493.7	2,642.2	2,801.9	3,003.2	3,089.1	3,174.0	3,168.7	3,158.6	3,116.1	3,152.1	3,218.3	
-425.0	-500.9	-614.8	-715.7	-762.4	-709.8	-713.2	-392.2	-518.5	-580.0	-565.7	-492.0	-508.8	-522.0	
9,318.1	9,785.0	10,445.3	11,113.4	11,721.9	12,215.9	12,356.9	12,049.5	12,576.7	13,067.3	13,621.0	14,062.6	14,647.9	15,205.9	
9,436.8	9,865.1	10,541.8	11,240.7	12,005.7	12,322.1	12,430.9	12,124.5	12,739.5	13,352.3	14,061.9	14,444.8	15,153.9	15,665.3	
6,141.9	6,365.4	6,740.5	7,087.8	7,503.2	7,899.1	8,079.2	7,787.8	7,967.3	8,629.0	8,609.9	8,842.4	9,253.4	9,693.1	
217.3	238.0	255.4	238.4	207.5	189.4	262.1	333.7	402.8	485.3	525.3	567.1	606.1	659.6	
490.5	466.2	403.5	496.8	580.9	663.4	693.4	563.1	489.4	488.1	527.7	504.6	533.7	524.1	
907.2	1,056.4	1,283.3	1,477.7	1,646.5	1,529	1,285.1	1,392.6	1,740.6	1,816.6	1,998.2	2,032.9	2,152.1	2,088.1	
871.0	900.1	962.1	979.0	1,053.7	979.2	1,026.5	973.0	1,032.7	1,143.7	1,241.4	1,284.7	1,337.7	1,376.8	
808.9	839.0	897.0	961.0	1,013.9	1,062.0	1,084.6	1,074.3	1,106.7	1,149.6	1,159.4	1,213.1	1,270.9	1,323.6	
9,149.5	9,487.6	10,049.2	10,610.3	11,389.8	11,995.7	12,430.6	12,082.1	12,435.2	13,254.5	13,915.1	14,073.7	14,809.7	15,458.5	
8,099.2	8,486.7	9,003.2	9,401.8	10,037.7	10,507.9	10,995.4	10,937.2	11,243.7	11,801.4	12,403.7	12,395.8	13,022.7	13,519.8	
28,127	29,201	30,700	31,763	33,591	34,829	36,104	35,598	36,296	37,804.0	39,441.0	39,129.0	40,794.0	42,026.0	
5.0	4.8	4.6	2.6	3.4	3.0	5.0	6.1	5.6	6.0	7.6	5.0	5.6	5.8	
2002	2003	2004	2005	2006	2007	2008	2009	2010	2011	2012	2013	2014	2015**	
12,909.7	13,270.0	13,774.0	14,235.6	14,615.2	14,876.8	14,833.6	14,417.9	14,779.4	15,020.6	15,354.6	15,612.2	15,982.3	16,397.2	
1.8	2.8	3.8	3.4	2.7	1.8	-0.3	-2.8	2.5	1.6	2.2	1.7	2.4	2.6	
179.9	184.0	188.9	195.3	201.6	207.3	215.3	214.5	218.1	224.9	229.6	233.0	236.7	237.0	
1.6	2.3	2.7	3.4	3.2	2.8	3.8	-0.4	1.6	3.2	2.1	1.5	1.6	0.1	
1,220.4	1,306.6	1,375.9	1,374.7	1,366.3	1,374.1	1,604.7	1,695.4	1,836.3	2,160.4	2,440.2	2,660.5	2,927.3	3,087.2	
1.67	1.13	1.35	3.21	4.96	5.02	1.93	0.16	0.18	0.10	0.14	0.14	0.07	0.11	
4.68	4.12	4.34	6.19	7.96	8.05	5.09	3.25	3.25	3.25	3.25	3.25	3.25	3.25	
287.6	290.1	292.8	295.5	298.4	301.2	304.1	306.8	309.3	311.6	313.9	317.1	319.5	321.7	
144.9	146.5	147.4	149.3	151.4	153.1	154.3	154.1	153.9	153.6	155.0	155.1	156.1	158.3	
136.5	137.7	139.3	141.7	144.4	146.0	145.4	139.9	139.1	139.9	142.5	144.7	147.4	150.1	
8.4	8.8	8.1	7.6	7.0	7.1	8.9	14.3	14.8	13.7	12.5	10.4	8.7	8.2	
5.8	6.0	5.5	5.1	4.6	4.6	5.8	9.3	9.6	8.9	8.1	6.7	5.6	5.0	
4.5	3.9	2.8	1.7	0.9	1.5	0.7	3.1	3.0	0.0	0.7	0.7	0.6	0.8	
5.8	7.0	8.0	9.0	9.7	9.3	6.6	8.6	8.1	8.7	8.5	9.3	8.9	7.9	
22.51	27.56	36.77	50.28	59.69	66.52	94.04	56.35	74.71	95.73	94.52	95.99	87.39	44.39	
-157.8	-377.6	-412.7	-318.3	-248.2	-160.7	-458.6	-1,412.7	-1,294.4	-1,299.6	-1,087.0	-680	-485.0	-439.0	
6,198.4	6,760.0	7,354.7	7,905.3	8,451.4	8,950.7	9,986.1	11,875.9	13,528.8	14,764.2	16,050.9	16,738.0	17,824.0	18,151.0	
-457.2	-519.1	-628.5	-745.8	-800.6	-710.3	-677.1	-381.9	-442.0	-460.3	-446.5	-366.4	-392.1	-463.0	

**Data for 2015 and the years immediately prior are subject to change because of subsequent government data revisions.

Sources: Bureau of Economic Analysis; Bureau of Labor Statistics; Federal Reserve System; Economic Report of the President, 2016; and U.S. Energy Information Administration.

Introduction to Economics and the Economy

CHAPTER 1 Limits, Alternatives, and Choices

CHAPTER 2 The Market System and the Circular Flow

Limits, Alternatives, and Choices

Learning Objectives

- LO1.1 Define economics and the features of the economic perspective.
- LO1.2 Describe the role of economic theory in economics.
- LO1.3 Distinguish microeconomics from macroeconomics and positive economics from normative economics.
- LO1.4 Explain the individual's economizing problem and how trade-offs, opportunity costs, and attainable combinations can be illustrated with budget lines.
- LO1.5 List the categories of scarce resources and delineate the nature of society's economizing problem.
- LO1.6 Apply production possibilities analysis, increasing opportunity costs, and economic growth.
- LO1.7 Explain how economic growth and international trade increase consumption possibilities.

LO1.8 (Appendix) Understand graphs, curves, and slopes as they relate to economics.

(At the end of this chapter is an appendix is on understanding graphs. If you need a quick review of this mathematical tool, you might benefit by reading the appendix first.) People's wants are numerous and varied. Biologically, people need only air, water, food, clothing, and shelter. But in modern societies people also desire goods and services that provide a more comfortable or affluent standard of living. We want bottled water, soft drinks, and fruit juices, not just water from the creek. We want salads, burgers, and pizzas, not just berries and nuts. We want jeans, suits, and coats, not just woven reeds. We want apartments, condominiums, or houses, not just mud huts. And, as the saying goes, "That is not the half of it." We also want flat-panel TVs, Internet service, education, national defense, cell phones, health care. and much more.

Fortunately, society possesses productive resources, such as labor and managerial talent, tools and machinery, and land and mineral deposits. These resources, employed in the economic system (or simply the economy), help us produce goods and services that satisfy many of our economic wants. But the blunt reality is that our economic wants far exceed the productive capacity of our scarce (limited) resources. We are forced to make choices. This unyielding truth underlies the definition of **economics**, which is the social science concerned with how individuals, institutions, and society make optimal (best) choices under conditions of scarcity.

The Economic Perspective

LO1.1 Define economics and the features of the economic perspective.

Economists view things from a unique perspective. This **eco-nomic perspective**, or economic way of thinking, has several critical and closely interrelated features.

Scarcity and Choice

The economic resources needed to make goods and services are in limited supply. This **scarcity** restricts options and demands choices. Because we "can't have it all," we must decide what we will have and what we must forgo.

At the core of economics is the idea that "there is no free lunch." You may be treated to lunch, making it "free" from your perspective, but someone bears a cost. Because all resources are either privately or collectively owned by members of society, ultimately society bears the cost. Scarce inputs of land, equipment, farm labor, the labor of cooks and waiters, and managerial talent are required. Because society could have used these resources to produce other things, it sacrifices those other goods and services in making the lunch available. Economists call such sacrifices **opportunity costs:** To obtain more of one thing, society forgoes the opportunity of getting the next best thing that could have been created with those resources. That sacrifice is the opportunity cost of the choice.

Purposeful Behavior

Economics assumes that human behavior reflects "rational selfinterest." Individuals look for and pursue opportunities to increase their **utility**—the pleasure, happiness, or satisfaction obtained from consuming a good or service. They allocate their time, energy, and money to maximize their satisfaction. Because they weigh costs and benefits, their economic decisions are "purposeful" or "rational," not "random" or "chaotic."

Consumers are purposeful in deciding what goods and services to buy. Business firms are purposeful in deciding what products to produce and how to produce them. Government entities are purposeful in deciding what public services to provide and how to finance them.

"Purposeful behavior" does not assume that people and institutions are immune from faulty logic and therefore are perfect decision makers. They sometimes make mistakes. Nor does it mean that people's decisions are unaffected by emotion or the decisions of those around them. Indeed,

CONSIDER THIS . . .



Free for All?

Free products are seemingly everywhere. Sellers offer free apps, free cell phones, and free checking accounts. Dentists give out free toothbrushes. At state visitor centers, there are free brochures and maps.

Source: © Mar Photographics/Alamy Stock Photo

Does the presence of so many free products sertion that "There is no free

contradict the economist's assertion that "There is no free lunch"? No! Resources are used to produce each of these products, and because those resources have alternative uses, society gives up something else to get the "free" good. Because alternatives must be forsaken, there is no such thing as a free lunch.

So why are these goods offered for free? In a word: marketing! Firms sometimes offer free products to entice people to try them, hoping they will then purchase those goods later. Getting to try out the free version of an app may eventually entice you to buy the pay version that has more features. In other cases, a product is free only in conjunction with a larger purchase. To get the free bottle of soda, you must buy the large pizza. To get the free cell phone, you need to sign up for a year's worth of cell phone service.

But while "free" products may come at no cost to the individuals receiving them, they are never free to society because their manufacture requires the use of resources that could have been put to alternative uses.

economists acknowledge that people are sometimes impulsive or emulative. "Purposeful behavior" simply means that people make decisions with some desired outcome in mind.

Rational self-interest is not the same as selfishness. In the economy, increasing one's own wage, rent, interest, or profit normally requires identifying and satisfying *somebody else's* wants! Also, people make personal sacrifices for others. They contribute time and money to charities because they derive pleasure from doing so. Parents help pay for their children's education for the same reason. These self-interested, but unselfish, acts help maximize the givers' satisfaction as much as any personal purchase of goods or services. Self-interested behavior is simply behavior designed to increase personal satisfaction, however it may be derived.

Marginal Analysis: Comparing Benefits and Costs

The economic perspective focuses largely on **marginal analysis**—comparisons of marginal benefits and marginal costs, usually for decision making. To economists, "marginal"

CONSIDER THIS . . .



Fast-Food Lines

The economic perspective is useful in analyzing all sorts of behaviors. Consider an everyday example: the behavior of fastfood customers. When customers enter the restaurant, they go to

Source: © Syracuse Newspapers/The Image Works

the shortest line, believing that line will minimize their time cost of obtaining food. They are acting purposefully; time is limited, and people prefer using it in some way other than standing in line.

If one fast-food line is temporarily shorter than other lines, some people will move to that line. These movers apparently view the time saving from the shorter line (marginal benefit) as exceeding the cost of moving from their present line (marginal cost). The line switching tends to equalize line lengths. No further movement of customers between lines occurs once all lines are about equal.

Fast-food customers face another cost-benefit decision when a clerk opens a new station at the counter. Should they move to the new station or stay put? Those who shift to the new line decide that the time saving from the move exceeds the extra cost of physically moving. In so deciding, customers must also consider just how quickly they can get to the new station compared with others who may be contemplating the same move. (Those who hesitate are lost!)

Customers at the fast-food establishment do not have perfect information when they select lines. Thus, not all decisions turn out as expected. For example, you might enter a short line only to find that someone in front of you is ordering hamburgers and fries for 40 people in the Greyhound bus parked out back (and also that the guy taking orders in your new line is a trainee)! Nevertheless, at the time you made your decision, you thought it was optimal.

Finally, customers must decide what food to order when they arrive at the counter. In making their choices, they again compare marginal costs and marginal benefits in attempting to obtain the greatest personal satisfaction for their expenditure.

Economists believe that what is true for the behavior of customers at fast-food restaurants is true for economic behavior in general. Faced with an array of choices, consumers, workers, and businesses rationally compare marginal costs and marginal benefits when making decisions. means "extra," "additional," or "a change in." Most choices or decisions involve changes in the status quo, meaning the existing state of affairs.

Should you attend school for another year? Should you study an extra hour for an exam? Should you supersize your fries? Similarly, should a business expand or reduce its output? Should government increase or decrease its funding for a missile defense system?

Each option involves marginal benefits and, because of scarce resources, marginal costs. In making choices rationally, the decision maker must compare those two amounts. Example: You and your fiancée are shopping for an engagement ring. Should you buy a $\frac{1}{2}$ -carat diamond, a $\frac{3}{4}$ -carat diamond, a 1-carat diamond, or something even larger? The marginal cost of a larger-size diamond is the added expense beyond the cost of the smaller-size diamond. The marginal benefit is the perceived lifetime pleasure (utility) from the larger-size stone. If the marginal benefit of the larger diamond exceeds its marginal cost (and you can afford it), buy the larger stone. But if the marginal cost is more than the marginal benefit, you should buy the smaller diamond instead—even if you can afford the larger stone!

In a world of scarcity, the decision to obtain the marginal benefit associated with some specific option always includes the marginal cost of forgoing something else. The money spent on the larger-size diamond means forgoing some other product. An opportunity cost—the value of the next best thing forgone—is always present whenever a choice is made.

Theories, Principles, and Models

L01.2 Describe the role of economic theory in economics. Like the physical and life sciences, as well as other social sciences, economics relies on the **scientific method.** That procedure consists of several elements:

- Observing real-world behavior and outcomes.
- Based on those observations, formulating a possible explanation of cause and effect (hypothesis).
- Testing this explanation by comparing the outcomes of specific events to the outcome predicted by the hypothesis.
- Accepting, rejecting, and modifying the hypothesis, based on these comparisons.
- Continuing to test the hypothesis against the facts. If favorable results accumulate, the hypothesis evolves into a theory. A very well-tested and widely accepted theory is referred to as an economic law or an **economic principle**—a statement about economic behavior or the economy that enables prediction of the probable effects of certain actions. Combinations of such laws or principles are incorporated into models, which are simplified representations of how something works, such as a market or segment of the economy.

Economists develop theories of the behavior of individuals (consumers, workers) and institutions (businesses, governments) engaged in the production, exchange, and consumption of goods and services. Theories, principles, and models are "purposeful simplifications." The full scope of economic reality itself is too complex and bewildering to be understood as a whole. In developing theories, principles, and models economists remove the clutter and simplify.

Economic principles and models are highly useful in analyzing economic behavior and understanding how the economy operates. They are the tools for ascertaining cause and effect (or action and outcome) within the economic system. Good theories do a good job of explaining and predicting. They are supported by facts concerning how individuals and institutions actually behave in producing, exchanging, and consuming goods and services.

There are some other things you should know about economic principles.

- *Generalizations* Economic principles are generalizations relating to economic behavior or to the economy itself. Economic principles are expressed as the tendencies of typical or average consumers, workers, or business firms. For example, economists say that consumers buy more of a particular product when its price falls. Economists recognize that some consumers may increase their purchases by a large amount, others by a small amount, and a few not at all. This "price-quantity" principle, however, holds for the typical consumer and for consumers as a group.
- Other-things-equal assumption In constructing • their theories, economists use the ceteris paribus or other-things-equal assumption-the assumption that factors other than those being considered do not change. They assume that all variables except those under immediate consideration are held constant for a particular analysis. For example, consider the relationship between the price of Pepsi and the amount of Pepsi that is purchased. Assume that of all the factors that might influence the amount of Pepsi purchased (for example, the price of Pepsi, the price of Coca-Cola, and consumer incomes and preferences), only the price of Pepsi varies. This is helpful because the economist can then focus on the relationship between the price of Pepsi and purchases of Pepsi in isolation without being confused by changes in other variables.
- *Graphical expression* Many economic models are expressed graphically. Be sure to read the special appendix at the end of this chapter as a review of graphs.

Microeconomics and Macroeconomics

L01.3 Distinguish microeconomics from macroeconomics and positive economics from normative economics.

Economists develop economic principles and models at two levels.

Microeconomics

Microeconomics is the part of economics concerned with decision making by individual customers, workers, house-holds, and business firms. At this level of analysis, we observe the details of their behavior under a figurative microscope. We measure the price of a specific product, the number of workers employed by a single firm, the revenue or income of a particular firm or household, or the expenditures of a specific firm, government entity, or family. In microeconomics, we examine the sand, rocks, and shells, not the beach.

Macroeconomics

Macroeconomics examines the performance and behavior of the economy as a whole. It focuses its attention on economic growth, the business cycle, interest rates, inflation, and the behavior of major economic aggregates such as the government, household, and business sectors. An **aggregate** is a collection of specific economic units treated as if they were one unit. Therefore, we might lump together the millions of consumers in the U.S. economy and treat them as if they were one huge unit called "consumers."

In using aggregates, macroeconomics seeks to obtain an overview, or general outline, of the structure of the economy and the relationships of its major aggregates. Macroeconomics speaks of such economic measures as total output, total employment, total income, aggregate expenditures, and the general level of prices in analyzing various economic problems. Very little attention is given to the specific units making up the various aggregates.

Figuratively, macroeconomics looks at the beach, not the pieces of sand, the rocks, and the shells.

The micro-macro distinction does not mean that economics is so highly compartmentalized that every topic can be readily labeled as either micro or macro; many topics and subdivisions of economics are rooted in both. Example: While the problem of unemployment is usually treated as a macroeconomic topic (because unemployment relates to aggregate production), economists recognize that the decisions made by *individual* workers on how long to search for jobs and the way *specific* labor markets encourage or impede hiring are also critical in determining the unemployment rate.

Positive and Normative Economics

Both microeconomics and macroeconomics contain elements of positive economics and normative economics. **Positive economics** focuses on facts and cause-and-effect relationships. It includes description, theory development, and theory testing. Positive economics avoids value judgments. It tries to establish scientific statements about economic behavior and deals with what the economy is actually like. Such scientificbased analysis is critical to good policy analysis.

Economic policy, on the other hand, involves **normative economics**, which incorporates value judgments about what the economy should be like or what particular policy actions should be recommended to achieve a desirable goal. Normative economics looks at the desirability of certain aspects of the economy. It underlies expressions of support for particular economic policies.

Positive economics concerns *what is*, whereas normative economics embodies subjective feelings about *what ought to be*. Examples: Positive statement: "The unemployment rate in France is higher than that in the United States." Normative statement: "France ought to undertake policies to make its labor market more flexible to reduce unemployment rates." Whenever words such as "ought" or "should" appear in a sentence, you are very likely encountering a normative statement.

Most of the disagreement among economists involves normative, value-based policy questions. Of course, economists sometime disagree about which theories or models best represent the economy and its parts, but they agree on a full range of economic principles. Most economic controversy thus reflects differing opinions or value judgments about what society should be like.

QUICK REVIEW 1.1

- Economics examines how individuals, institutions, and society make choices under conditions of scarcity.
- The economic perspective stresses (a) resource scarcity and the necessity of making choices, (b) the assumption of purposeful (or rational) behavior, and (c) comparisons of marginal benefit and marginal cost.
- ✓ In choosing the best option, people incur an opportunity cost—the value of the next-best option.
- ✓ Economists use the scientific method to establish economic theories—cause-effect generalizations about the economic behavior of individuals and institutions.
- ✓ Microeconomics focuses on specific decision-making units within the economy. Macroeconomics examines the economy as a whole.
- Positive economics deals with factual statements ("what is"); normative economics involves value judgments ("what ought to be").

Individual's Economizing Problem

LO1.4 Explain the individual's economizing problem and how trade-offs, opportunity costs, and attainable combinations can be illustrated with budget lines.

A close examination of the **economizing problem**—the need to make choices because economic wants exceed economic means—will enhance your understanding of economic models and the difference between microeconomic and macroeconomic analysis. Let's first build a microeconomic model of the economizing problem faced by an individual.

Limited Income

We all have a finite amount of income, even the wealthiest among us. Even Bill Gates must decide how to spend his money! And the majority of us have much more limited means. Our income comes to us in the form of wages, interest, rent, and profit, although we may also receive money from government programs or family members. As Global Perspective 1.1 shows, the average income of Americans in 2014 was \$55,200. In the poorest nations, it was less than \$500.

GLOBAL PERSPECTIVE 1.1

Average Income, Selected Nations

Average income (total income/population) and therefore typical individual budget constraints vary greatly among nations.

Country	Country Per Capita Income, 2014 (U.S. dollars, based on exchange rates)
Norway	\$103,630
Sweden	61,610
United States	55,200
Singapore	55,150
France	42,960
South Korea	27,090
Mexico	9,870
China	7,400
Iraq	6,500
India	1,570
Madagascar	440
Malawi	250

Source: The World Bank, www.worldbank.org.

Unlimited Wants

For better or worse, most people have virtually unlimited wants. We desire various goods and services that provide utility. Our wants extend over a wide range of products, from *necessities* (for example, food, shelter, and clothing) to *luxuries* (for example, perfumes, yachts, and sports cars). Some wants such as basic food, clothing, and shelter have biological roots. Other wants, for example, specific kinds of food, clothing, and shelter, arise from the conventions and customs of society.

Over time, as new and improved products are introduced, economic wants tend to change and multiply. Only recently have people wanted wi-fi connections, tablet computers, or flying drones because those products did not exist a few decades ago. Also, the satisfaction of certain wants may trigger others: the acquisition of a Ford Focus or a Honda Civic has been known to whet the appetite for a Lexus or a Mercedes.

Services, as well as goods, satisfy our wants. Car repair work, the removal of an inflamed appendix, legal and accounting advice, and haircuts all satisfy human wants. Actually, we buy many goods, such as automobiles and washing machines, for the services they render. The differences between goods and services are often smaller than they appear to be.

For most people, the desires for goods and services cannot be fully satisfied. Bill Gates may have all that he wants for himself, but his massive charitable giving suggests that he keenly wants better health care for the world's poor. Our desires for a particular good or service can be satisfied; over a short period of time we can surely get enough toothpaste or pasta. And one appendectomy is plenty. But our broader desire for more goods and services and higher-quality goods and services seems to be another story. Because we have only limited income (usually through our work) but seemingly insatiable wants, it is in our selfinterest to economize: to pick and choose goods and services that maximize our satisfaction given the limitations we face.

A Budget Line

We can clarify the economizing problem facing consumers by visualizing a **budget line** (or, more technically, a *budget constraint*). It is a schedule or curve that shows various combinations of two products a consumer can purchase with a specific money income. Although we assume two products, the analysis generalizes to the full range of products available to consumers.

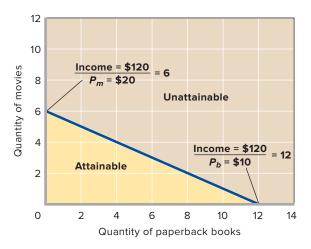
To understand the idea of a budget line, suppose that you received an Amazon gift card as a birthday present. The \$120 card is soon to expire. You go online to Amazon.com and confine your purchase decisions to two alternatives: movies and paperback books. Movies are \$20 each and paperback books are \$10 each. Your purchase options are shown in the table in Figure 1.1.

At one extreme, you might spend all of your \$120 "income" on 6 movies at \$20 each and have nothing left to spend on books. Or, by giving up 2 movies and thereby gaining \$40, you can have 4 movies at \$20 each and 4 books at \$10 each. And so on to the other extreme, at which you could buy 12 books at \$10 each, spending your entire gift card on books with nothing left to spend on movies.

The graph in Figure 1.1 shows the budget line. Note that the graph is not restricted to whole units of movies and books as is the table. Every point on the graph represents a possible combination of movies and books, including fractional quantities. The slope of the graphed budget line measures the ratio of the price of books (P_h) to the price of movies (P_m) ; more

FIGURE 1.1 A consumer's budget line. The budget line (or budget constraint) shows all the combinations of any two products that can be purchased, given the prices of the products and the consumer's money income.

The Budget Line: Whole-Unit Combinations of Movies and Paperback Books Attainable with an Income of \$120									
Units of Movies (Price = \$20)	Units of Books (Price = \$10)	Total Expenditure							
6	0	\$120 (= \$120 + \$0)							
5	2	\$120 (= \$100 + \$20)							
4	4	\$120 (= \$80 + \$40)							
3	6	\$120 (= \$60 + \$60)							
2	8	\$120 (= \$40 + \$80)							
1	10	\$120 (= \$20 + \$100)							
0	12	\$120 (= \$0 + \$120)							



precisely, the slope is $P_b/P_m = \$-10/\$+20 = -\frac{1}{2}$. So you must forgo 1 movie (measured on the vertical axis) to buy 2 books (measured on the horizontal axis). This yields a slope of $-\frac{1}{2}$ or -.5.

The budget line illustrates several ideas.

Attainable and Unattainable Combinations All the combinations of movies and books on or inside the budget line are *attainable* from the \$120 of money income. You can afford to buy, for example, 3 movies at \$20 each and 6 books at \$10 each. You also can obviously afford to buy 2 movies and 5 books, thereby using up only \$90 of the \$120 available on your gift card. But to achieve maximum utility you will want to spend the full \$120. The budget line shows all combinations that cost exactly the full \$120.

In contrast, all combinations beyond the budget line are *unattainable*. The \$120 limit simply does not allow you to purchase, for example, 5 movies at \$20 each and 5 books at \$10 each. That \$150 expenditure would clearly exceed the \$120 limit. In Figure 1.1 the attainable combinations are on and within the budget line; the unattainable combinations are beyond the budget line.

Trade-Offs and Opportunity Costs The budget line in Figure 1.1 illustrates the idea of trade-offs arising from limited income. To obtain more movies, you have to give up some books. For example, to obtain the first movie, you trade off 2 books. So the opportunity cost of the first movie is 2 books. To obtain the second movie the opportunity cost is also 2 books. The straight-line budget constraint, with its constant slope, indicates constant opportunity cost. That is, the opportunity cost of 1 extra movie remains the same (= 2 books) as more movies are purchased. And, in reverse, the opportunity cost of 1 extra book does not change (= $\frac{1}{2}$ movie) as more books are bought.

Choice Limited income forces people to choose what to buy and what to forgo to fulfill wants. You will select the combination of movies and paperback books that you think is "best." That is, you will evaluate your marginal benefits and marginal costs (here, product price) to make choices that maximize your satisfaction. Other people, with the same \$120 gift card, would undoubtedly make different choices.

Income Changes The location of the budget line varies with money income. An increase in money income shifts the budget line to the right; a decrease in money income shifts it to the left. To verify this, recalculate the table in Figure 1.1, assuming the card value (income) is (a) \$240 and (b) \$60, and plot the new budget lines in the graph. No wonder people like to have more income: That shifts their budget lines outward

CONSIDER THIS . . .



Source: © Helga Esteb/Shutterstock.com

Did Zuckerberg, Seacrest, and Swift Make Bad Choices?

Opportunity costs come into play in decisions well beyond simple buying decisions. Consider the different choices people make with respect to college. The average salaries earned by college graduates are nearly twice as high as those earned by persons with just high school diplomas. For most capable students, "Go to college, stay in college, and earn a degree" is very sound advice.

Yet Facebook founder Mark Zuckerberg and media personality Ryan Seacrest both dropped out of college, while pop singer Taylor Swift never even bothered to start classes. What were they thinking? Unlike most students, Zuckerberg faced enormous opportunity costs for staying in college. He had a vision for his company, and dropping out helped to ensure Facebook's success. Similarly, Seacrest landed a professional DJ job at his local radio station when he was in high school before moving to Hollywood and eventually becoming America's top radio and TV personality. Finishing his college degree might have interrupted the string of successes that made his career possible. And Swift knew that staying on top in the world of pop takes unceasing work. So after her first album became a massive hit for her at age 16, it made sense for her to skip college in order to relentlessly pursue continuing success.

So Zuckerberg, Seacrest, and Swift understood opportunity costs and made their choices accordingly. The size of opportunity costs matters greatly in making individual decisions.

and enables them to buy more goods and services. But even with more income, people will still face spending trade-offs, choices, and opportunity costs.

QUICK REVIEW 1.2

- ✓ Because wants exceed incomes, individuals face an economizing problem; they must decide what to buy and what to forgo.
- A budget line (budget constraint) shows the various combinations of two goods that a consumer can purchase with a specific money income.
- Straight-line budget constraints imply constant opportunity costs for both goods.

Society's Economizing Problem

L01.5 List the categories of scarce resources and delineate the nature of society's economizing problem.

Society must also make choices under conditions of scarcity. It, too, faces an economizing problem. Should it devote more of its limited resources to the criminal justice system (police, courts, and prisons) or to education (teachers, books, and schools)? If it decides to devote more resources to both, what other goods and services does it forgo? Health care? Energy development?

Scarce Resources

Society has limited or scarce **economic resources**, meaning all natural, human, and manufactured resources that go into the production of goods and services. This includes the entire set of factory and farm buildings and all the equipment, tools, and machinery used to produce manufactured goods and agricultural products; all transportation and communication facilities; all types of labor; and land and mineral resources.

Resource Categories

Economists classify economic resources into four general categories.

Land Land means much more to the economist than it does to most people. To the economist **land** includes all natural resources ("gifts of nature") used in the production process. These include forests, mineral and oil deposits, water resources, wind power, sunlight, and arable land.

Labor The resource **labor** consists of the physical actions and mental activities that people contribute to the production of goods and services. The work-related activities of a logger, retail clerk, machinist, teacher, professional football player, and nuclear physicist all fall under the general heading "labor."

Capital For economists, **capital** (or capital goods) includes all manufactured aids used in producing consumer goods and services. Included are all factory, storage, transportation, and distribution facilities, as well as tools and machinery. Economists use the term **investment** to describe spending that pays for the production and accumulation of capital goods.

Capital goods differ from consumer goods because consumer goods satisfy wants directly, whereas capital goods do so indirectly by aiding the production of consumer goods. For example, large commercial baking ovens (capital goods) help make loaves of bread (consumer goods). Note that the term "capital" as used by economists refers not to money but to tools, machinery, and other productive equipment. Because money produces nothing, economists do not include it as an economic resource. Money (or money capital or financial capital) is simply a means for purchasing goods and services, including capital goods. **Entrepreneurial Ability** Finally, there is the special human resource, distinct from labor, called **entrepreneurial ability.** It is supplied by **entrepreneurs,** who perform several critically important economic functions:

- The entrepreneur takes the initiative in combining the resources of land, labor, and capital to produce a good or a service. Both a sparkplug and a catalyst, the entrepreneur is the driving force behind production and the agent who combines the other resources in what is hoped will be a successful business venture.
- The entrepreneur makes the strategic business decisions that set the course of an enterprise.
- The entrepreneur innovates. He or she commercializes new products, new production techniques, or even new forms of business organization.
- The entrepreneur bears risk. Innovation is risky, as nearly all new products and ideas are subject to the possibility of failure as well as success. Progress would cease without entrepreneurs who are willing to take on risk by devoting their time, effort, and ability—as well as their own money and the money of others—to commercializing new products and ideas that may enhance society's standard of living.

Because land, labor, capital, and entrepreneurial ability are combined to produce goods and services, they are called the **factors of production,** or simply "inputs."

Production Possibilities Model

L01.6 Apply production possibilities analysis, increasing opportunity costs, and economic growth.

Society uses its scarce resources to produce goods and services. The alternatives and choices it faces can best be understood through a macroeconomic model of production possibilities. To keep things simple, let's initially assume:

- *Full employment* The economy is employing all of its available resources.
- *Fixed resources* The quantity and quality of the factors of production are fixed.
- *Fixed technology* The state of technology (the methods used to produce output) is constant.
- *Two goods* The economy is producing only two goods: pizzas and industrial robots. Pizzas symbolize **consumer goods**, products that satisfy our wants directly; industrial robots (for example, the kind used to weld automobile frames) symbolize **capital goods**, products that satisfy our wants indirectly by making possible more efficient production of consumer goods.